URBAN AFFAIRS COALITION TEMPLE UNIVERSITY REPLACEMENT PARKING GARAGE PROJECT SUMMARY

CONTRACTS AS OF 10/14/14 CONSTRUCTION COMPLETED 38%

CONTRACTS	DOLLAR VALU	• • • • • • • • • • • • • • • • • • • •	leduct amount
Total Awards To Date	•	003,842	
Based Awards to Date	\$16,7	793,842 \$210,	000.00
UAC ANTICIPATED PART	TICIPATION LEVELS		
Committed Amounts		To Date	Previous Month
MBE	\$1.5	541,424 9.18%	9.22%
WBE	Service Control of the Control of th	319,232 19.76%	19.58%
DsBE		\$0 0.00%	0.00%
TOTAL	\$4,8	360,656 28.94%	28.80%
Downward ARPEANDE			
Documented MBE/WBE C	ontracts	To Date	To Date
MBE	e4 4	199,062 7.14%	7.16%
WBE	• •	228,648 19.23%	19.04%
DsBE	43, 2	\$0 0.00%	0.00%
TOTAL	\$4.4	127,710 26.37%	26.20%
TOTAL	V. ,		
UAC ANTICIPATED PARTEMPLOYMENT (As of Se			
Minority & Fam	ale Skilled Workers	To Date	Previous Month
Minority	idie Okined Workers	30.11%	33.61%
Female		0.00%	0.00%
1 omaio		3.557.5	
TOTAL M/F SK	ILLED	30.11%	33.61%
Minority & Fem	ale Laborers		
Minority		27.86%	25.60%
Female		<u>0.10%</u>	<u>0.11%</u>
TOTAL M/F LA	BORERS	27.96%	25.72%
	r Minority & Female	00.400/	20.059/
Minority		29.19%	30.25%
Female		<u>0.04%</u>	<u>0.05%</u>
TOTAL		29.24%	30.30%
SITE WORKFO	RCE	To Date	To Date
Total Non-Mine		118	102
Total Minority		41	39
Total Female	**	1	1
rount official			
TOTAL		160	142
Total Area Res	sidents	10	10
Philadelphia R	esidents 34.03% of the hou	rs worked	36.13%

URBAN AFFAIRS COALITION TEMPLE UNIVERSITY REPLACEMENT PARKING GARAGE MINORITY EMPLOYMENT HOURS SUMMARY

EMPLOYMENT (As of September 20,	2014)	
	Hours Worked	%
Skilled Workers	11,233.25	
African American Males	2,985.25	26.58%
Hispanic American Males	364.50	3.24%
Asian American Males	0.00	0.00%
Native American Males	32.50	0.29%
Females	<u>0.00</u>	<u>0.00%</u>
16		
TOTAL M/F SKILLED	3,382.25	30.11%
Laborers	7,692.50	
African American Males	1,161.00	15.09%
Hispanic American Males	982.00	12.77%
Asian American Males	0.00	0.00%
Native American Males	0.00	0.00%
Females	<u>8.00</u>	<u>0.10%</u>
TOTAL M/F LABORERS	2,151.00	27.96%
Skilled & Labor Minority & Female	18,925.75	
African American Males	4,146.25	21.91%
Hispanic American Males	1,346.50	7.11%
Asian American Males	0.00	0.00%
Native American Males	32.50	0.17%
Females	<u>8.00</u>	<u>0.04%</u>
TOTAL	5,533.25	29.24%
SITE WORKFORCE	Head Count	%
Total Workforce	160	
African American Males	22	13.75%
Hispanic American Males	18	11.25%
Asian American Males	0	0. 00%
Native American Males	1	0.63%
Females	1	0.63%
Non Minority Males	<u>118</u>	<u>73.75%</u>
TOTAL	160	100.00%

Philadelphia Residents 34.03% of the hours worked

Local Area Residents 7.54% of the hours worked

URBAN AFFAIRS COALITION TEMPLE UNIVERSITY REPLACEMENT PARKING GARAGE PROJECT SUMMARY

CONTRACTS AS OF 11/10/14 CONSTRUCTION COMPLETED 46%

CONTRACTS		opportunity-deduc	ct amount
Total Awards To Date	\$18,527,718		_
Based Awards to Date	\$12,625,784	\$5,901,934.0	00
ANTICIPATED PARTICIPATION LEV	/ELS	MBE 25%, WBE 1	0%, DsBE encouraged
Committed Amounts		To Date	Previous Month
MBE	\$1,705,683	13.51%	9.18%
WBE	\$3,340,203	26.46%	19.76%
DsBE	\$0	0.00%	<u>0.00%</u>
TOTAL	\$5,045,886	39.96%	28.94%
Documented MBE/WBE Contracts			
Dodamontou mala tradicionale		To Date	Previous Month
мве	\$1,212,817	9.61%	7.14%
WBE	\$3,255,085	25.78%	19.23%
DsBE	\$0	0.00%	<u>0.00%</u>
TOTAL	\$4,467,902	35.39%	26.37%
ANTICIPATED PARTICIPATION LE	VELS	Minority Male 3	2% and Female 7%
EMPLOYMENT (As of October 18, 2		-	
Minority & Female Skilled	d Workers	To Date	Previous Month
Minority		30.22%	30.11%
Female		0.00%	<u>0.00%</u>
remaie		2222	
TOTAL M/F SKILLED		30.22%	30.11%
Minority & Female Labor	ers		
Minority		29.36%	27.86%
Female		<u>0.10%</u>	<u>0.10%</u>
TOTAL M/F LABORERS		29.46%	27.96%
Skilled & Labor Minority	& Female	00.000/	29.19%
Minority		29.88%	0.04%
Female		<u>0.04%</u>	0.0476
TOTAL		29.92%	29.24%
SITE WORKFORCE		To Date	To Date
Total Non-Minority		134	118
Total Minority		53	41
Total Female		1	1
TOTAL		188	160
Total Area Residents		13	10
Philadelphia Residents	36.12% of the hours worke	d	34.03%

URBAN AFFAIRS COALITION TEMPLE UNIVERSITY REPLACEMENT PARKING GARAGE MINORITY EMPLOYMENT HOURS SUMMARY

EMPLOYMENT (As of October 18, 20)14)	
•	Hours Worked	%
Skilled Workers	12,563.25	
African American Males	3,166.25	25.20%
Hispanic American Males	597.50	4.76%
Asian American Males	0.00	0.00%
Native American Males	32.50	0.26%
Females	<u>0.00</u>	0.00%
TOTAL M/F SKILLED	3,796.25	30.22%
Laborers	7,889.50	
African American Males	1,293.00	16.39%
Hispanic American Males	1,023.00	12.97%
Asian American Males	0.00	0.00%
Native American Males	0.00	0.00%
Females	<u>8.00</u>	<u>0.10%</u>
TOTAL M/F LABORERS	2,324.00	29.46%
Skilled & Labor Minority & Female	20,452.75	
African American Males	4,459.25	21.80%
Hispanic American Males	1,620.50	7.92%
Asian American Males	0.00	0.00%
Native American Males	32.50	0.16%
Females	<u>8.00</u>	<u>0.04%</u>
TOTAL	6,120.25	29.92%
SITE WORKFORCE	Head Count	%
Total Workforce	188	
African American Males	26	13.83%
Hispanic American Males	26	13.83%
Asian American Males	0	0.00%
Native American Males	1	0.53%
Females	1	0.53%
Non Minority Males	<u>134</u>	<u>71.28%</u>
TOTAL	188	100.00%

Philadelphia Residents 36.12% of the hours worked

Local Area Residents 7.80% of the hours worked

URBAN AFFAIRS COALITION TEMPLE UNIVERSITY REPLACEMENT PARKING GARAGE PROJECT SUMMARY

CO	NI	TD	Λ.	\sim 7	C
CU	IN	IΚ	А١	.	J

CONTRACTS						
CONTRACTS AS OF 12/15/14	DOLLAR VALUE	CONSTRUCT	CONSTRUCTION COMPLETED			
Total Awards To Date	\$18,673,936		46%			
No opportunity-deduct amount	\$5,901,934					
Total Awards to Date	\$12,772,002					
ANTICIPATED PARTICIPATION LEVEL	S MB	E 25%-30%, WBE 1	0%-15%, DsBE encouraged			
Committed Amounts		To Date	Previous Month			
MBE	\$1,749,909	13.70%	13.51%			
WBE	\$3,310,926	25.92%	26.45%			
DsBE	<u>\$0</u>	<u>0.00%</u>	<u>0.00%</u>			
TOTAL	\$5,060,835	39.62%	39.96%			
Documented MBE/WBE Contracts		To Date	Previous Month			
MBE	\$1,443,050	11.30%	9.61%			
WBE	\$3,264,901	25.56%	25.78%			
DsBE	\$0	0.00%	<u>0.00%</u>			
TOTAL	\$4,707,9 5 0	36.86%	35.39%			
ANTICIPATED PARTICIPATION LEVEL EMPLOYMENT HOURS (As of November	~	Minority Male	32% and Female 7%			
Minority & Female Skille	d Workers	To Date	Previous Month			
Minority		30.70%	30.22%			
Female		0.00%	0.00%			
TOTAL M/F SKILLED		30.70%	30.22%			
Minority & Female Labor	rers					
Minority		29.64%	29.36%			
Female		<u>0.10%</u>	<u>0.10%</u>			
TOTAL M/F LABORERS		29.74%	29.46%			
Skilled & Labor Minority	& Female					
Minority		30.35%	29.88%			
Female		<u>0.03%</u>	<u>0.04%</u>			
TOTAL		30.38%	29.92%			
SITE WORKFORCE		To Date	Previous Month			
Total Non-Minority		161	134			
Total Minority		62	53			
Total Female		1	1			
TOTAL		224	188			
Total Area Residents		15	13			
Philadelphia Residents 3	86.93% of the hours worked		36.12%			

URBAN AFFAIRS COALITION TEMPLE UNIVERSITY REPLACEMENT PARKING GARAGE MINORITY EMPLOYMENT HOURS SUMMARY

EMPLOYMENT HOURS (As of November 28, 2014)

	Hours Worked	%
Skilled Workers	15,863.75	
African American Males	3,932.25	24.79%
Hispanic American Males	905.50	5.71%
Asian American Males	0.00	0.00%
Native American Males	32.50	0.20%
Females	<u>0.00</u>	0.00%
TOTAL M/F SKILLED	4,870.25	30.70%
Laborers	8,005.50	
African American Males	1,309.00	16.35%
Hispanic American Males	1,064.00	13.29%
Asian American Males	0.00	0.00%
Native American Males	0.00	0.00%
Females	<u>8.00</u>	0.10%
TOTAL M/F LABORERS	2,381.00	29.74%
Skilled & Labor Minority & Female	23,869.25	
African American Males	5,241.25	21.96%
Hispanic American Males	1,969.50	8.25%
Asian American Males	0.00	0.00%
Native American Males	32.50	0.14%
Females	<u>8.00</u>	0.03%
TOTAL	7,251.25	30.38%
SITE WORKFORCE	Head Count	%
Total Workforce	224	
African American Males	34	15.18%
Hispanic American Males	27	12.05%
Asian American Males	0	0.00%
Native American Males	1	0.45%
Females	1	0.45%
Non Minority Males	<u>161</u>	<u>71.88%</u>
TOTAL	224	100.00%

Philadelphia Residents 36.93% of the hours worked

Local Area Residents 8.86% of the hours worked

TEMPLE UNIVERSITY

REPLACEMENT PARKING GARAGE

PROJECT

CONSTRUCTION MANANGER: SHOEMAKER CONSTRUCTION

REPORT #12

DECEMBER 2014


TEMPLE UNIVERSITY

REPLACEMENT PARKING GARAGE

DECEMBER 2014

TABLE OF CONTENTS

PROJECT SUMMARY	A
EMPLOYMENT / FIRM / TRADE REPORT	В
EMPLOYMENT / TRADE / CRAFTWORKERS	C
PERSON HOURS & ACCUMULATIVE PERCENTAGE FOR MINORITY WORKERS	Б
PERSON HOURS & ACCUMULATIVE PERCENTAGES FOR MINORITY FEMALE WORKERS	E
PERSON HOURS & ACCUMULATIVE PERCENTAGES FOR FEMALE WORKERS	F
PERSON HOURS & ACCUMULATIVE PERCENTAGES FOR TOTAL FEMALE WORKERS	C
CRAFTWORKERS LISTING	Н
MONTHLY PAYROLL STATUS REPORT	Ι
MDE/WDE/DCDE/LDE CONCTDUCTION AWADDS SUMMADY	



URBAN AFFAIRS COALITION TEMPLE UNIVERSITY REPLACEMENT PARKING GARAGE PROJECT SUMMARY

\$18,656,769

CONSTRUCTION COMPLETED

65%

DOLLAR VALUE

CON	TRA	CTS
-----	-----	-----

CONTRACTS AS OF 12/15/14

Total Awards To Date

Total Awards To Date	\$10,030,703		03 /0
No opportunity-deduct amount	\$5,901,934		
Total Awards to Date	\$12,754,835		
ANTICIPATED PARTICIPATION LEVELS	MB	E 25%-30%, WBE 1	0%-15%, DsBE encouraged
Committed Amounts		To Date	Previous Month
MBE	\$1,749,909	13.72%	13.70%
			25.92%
WBE	\$3,308,133	25.94%	
DsBE	<u>\$0</u>	<u>0.00%</u>	0.00%
TOTAL	\$5,058,042	39.66%	39.62%
Documented MBE/WBE Contracts		To Date	Previous Month
MBE	\$1,453,740	11.40%	11.30%
WBE	\$3,262,108	25.58%	25.56%
DsBE	\$0	0.00%	0.00%
TOTAL	\$4,715,847	36.97%	36.86%
ANTICIPATED PARTICIPATION LEVELS		Minority Male	32% and Female 7%
EMPLOYMENT HOURS (As of December 31, 2014)			
Minority & Female Skilled Workers		To Date	Previous Month
Minority		28.67%	30.70%
Female		0.00%	
remale		0.00%	<u>0.00%</u>
TOTAL M/F SKILLED		28.67%	30.70%
Minority & Female Laborers			
Minority		39.62%	29.64%
Female		0.08%	<u>0.10%</u>
TOTAL MIST ADODEDO			
TOTAL M/F LABORERS		39.71%	29.74%
Skilled & Labor Minority & Female			
Minority		32.15%	30.35%
Female		0.03%	<u>0.03%</u>
TOTAL		32.17%	30.38%
10172		02.17 /0	33.3370
SITE WORKFORCE		To Date	Previous Month
Total Non-Minority		183	161
Total Minority		76	62
Total Female		1	1
TOTAL		260	224
Total Area Residents		22	15
Philadelphia Residents 38.92% of the	hours worked		36.93%

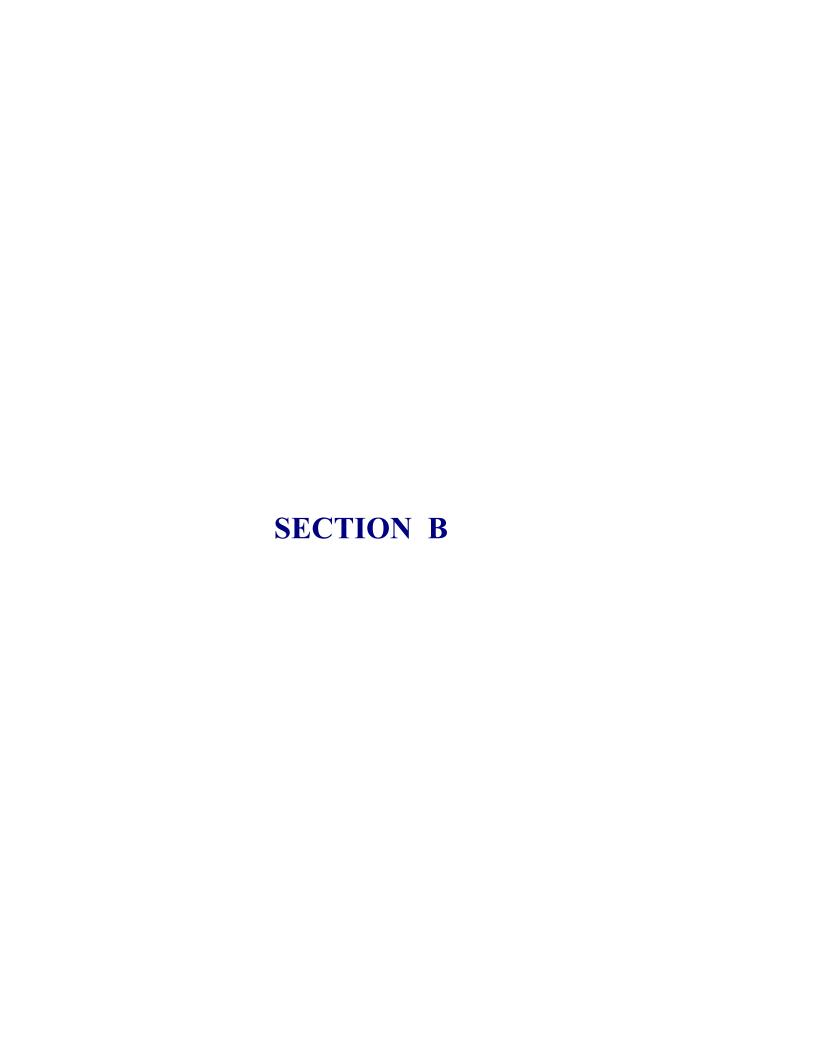
URBAN AFFAIRS COALITION TEMPLE UNIVERSITY REPLACEMENT PARKING GARAGE MINORITY EMPLOYMENT HOURS SUMMARY

EMPLOYMENT HOURS (As of December 31, 2014)

	Hours Worked	%
Skilled Workers	20,758.25	
African American Males	4,670.25	22.50%
Hispanic American Males	1,248.00	6.01%
Asian American Males	0.00	0.00%
Native American Males	32.50	0.16%
Females	0.00	0.00%
TOTAL M/F SKILLED	5,950.75	28.67%
Laborers	9,661.00	
African American Males	2,503.00	25.91%
Hispanic American Males	1,325.00	13.71%
Asian American Males	0.00	0.00%
Native American Males	0.00	0.00%
Females	<u>8.00</u>	0.08%
TOTAL M/F LABORERS	3,836.00	39.71%
Skilled & Labor Minority & Female	30,419.25	
African American Males	7,173.25	23.58%
Hispanic American Males	2,573.00	8.46%
Asian American Males	0.00	0.00%
Native American Males	32.50	0.11%
Females	<u>8.00</u>	0.03%
TOTAL	9,786.75	32.17%
SITE WORKFORCE	Head Count	%
Total Workforce	260	
African American Males	46	17.69%
Hispanic American Males	29	11.15%
Asian American Males	0	0.00%
Native American Males	1	0.38%
Females	1	0.38%
Non Minority Males	<u>183</u>	70.38%
TOTAL	260	100.00%

Philadelphia Residents 38.92% of the hours worked

Local Area Residents 12.46% of the hours worked



REPLACEMENT PARKING GARAGE DECEMBER 2014

	Total		Majority Male		Minority Male			Má	Majority Female		Minority Female		ale To	Total Min + Fem		
	#	Hrs	#	Hrs	%	#		Hrs	%	#	Hrs	%	#	Hrs	%	Percentage
	ARMOUR & SONS ELECTRIC, INC.															
ELECTRICIAN	13	2,135.00	10	1,308.00	61.26%		3	827.00	38.74%	0	0.00	0.00%	0	0.00	0.00%	38.74%
ARMOUR & SONS ELEC	TRIC, INC. I	nas 1 trade(s)														
Sub-Totals	13	2,135.00	10	1,308.00	61.26%	3		827.00	38.74%	0	0.00	0.00%	0	0.00	0.00%	38.74%
	BLA	ANSKI ENEF	RGY N	MANAGEM	ENT, INC.											
SHEETMETAL	4	98.50	4	98.50	100.00%		0	0.00	0.00%	0	0.00	0.00%	0	0.00	0.00%	0.00%
BLANSKI ENERGY MANA	AGEMENT,		e(s)													
Sub-Totals	4	98.50	4	98.50 1	00.00%	0		0.00	0.00%	0	0.00	0.00%	0	0.00	0.00%	6 0.00%
	В	RIGHTLINE	CON	STRUCTION	ON, INC.											
LABORER	2	24.00	0	0.00	0.00%		2	24.00	100.00%	0	0.00	0.00%	0	0.00	0.00%	100.00%
OPER. ENGINEER	1	16.00	1	16.00	100.00%		0	0.00	0.00%	0	0.00	0.00%	0	0.00	0.00%	0.00%
BRIGHTLINE CONSTRU	CTION, INC.	has 2 trade(s)														
Sub-Totals	3	40.00	1	16.00	40.00%	2		24.00	60.00%	0	0.00	0.00%	0	0.00	0.00%	60.00%
	С	HESCO CC	RING	& CUTTIN	IG, INC.											
LABORER	7	475.50	4	251.50	52.89%		3	224.00	47.11%	0	0.00	0.00%	0	0.00	0.00%	47.11%
CHESCO CORING & CU	TTING, INC.	has 1 trade(s)														
Sub-Totals	7	475.50	4	251.50	52.89%	3		224.00	47.11%	0	0.00	0.00%	0	0.00	0.00%	47.11%
	CI	TY MAINTE	NAN	CE SERVIC	CES, LLC											
LABORER	2	16.00	1	8.00	50.00%		0	0.00	0.00%	1	8.00	50.00%	0	0.00	0.00%	50.00%
CITY MAINTENANCE SE	RVICES, LL	C has 1 trade(s	s)													
Sub-Totals	2	16.00	1	8.00	50.00%	0		0.00	0.00%	1	8.00	50.00%	0	0.00	0.00%	50.00%

REPLACEMENT PARKING GARAGE DECEMBER 2014

	To	otal	٨	lajority Ma	le	I	Mino	rity Male		Мај	iority Fem	ale	Min	ority Fema	ale Tota	l Min + Fem
	#	Hrs	#	Hrs	%	#		Hrs	%	#	Hrs	%	#	Hrs	% P6	ercentage
		COPEL	AND S	SURVEYIN	IG											
CARPENTER	11	566.00	11	566.00	100.00%		0	0.00	0.00%	0	0.00	0.00%	0	0.00	0.00%	0.00%
COPELAND SURVEYING	6 has 1 trade	e(s)														
Sub-Totals	11	566.00	11	566.00 1	00.00%	0		0.00	0.00%	0	0.00	0.00%	0	0.00	0.00%	0.00%
		DEI	_TA/BJ	IDS, INC.]						
INSULATOR	1	76.00	1	76.00	100.00%		0	0.00	0.00%	0	0.00	0.00%	0	0.00	0.00%	0.00%
DELTA/BJDS, INC. has 1	trade(s)															
Sub-Totals	1	76.00	1	76.00 1	00.00%	0		0.00	0.00%	0	0.00	0.00%	0	0.00	0.00%	0.00%
		DEVON C	ONSTI	RUCTION,	INC.					_						
IRON WORKER	2	98.00	2	98.00	100.00%		0	0.00	0.00%	0	0.00	0.00%	0	0.00	0.00%	0.00%
DEVON CONSTRUCTION	N, INC. has	1 trade(s)														
Sub-Totals	2	98.00	2	98.00 1	00.00%	0		0.00	0.00%	0	0.00	0.00%	0	0.00	0.00%	0.00%
	E	E & K CONS	STRUC	TION SER	RVICES											
CARPENTER	2	32.00	2	32.00	100.00%		0	0.00	0.00%	0	0.00	0.00%	0	0.00	0.00%	0.00%
E & K CONSTRUCTION S	SERVICES P	nas 1 trade(s)														
Sub-Totals	2	32.00	2	32.00 1	00.00%	0		0.00	0.00%	0	0.00	0.00%	0	0.00	0.00%	0.00%
		EL	LIOTT	-LEWIS												
PLUMBER	3	158.50	2	142.50	89.91%		1	16.00	10.09%	0	0.00	0.00%	0	0.00	0.00%	10.09%
ELLIOTT-LEWIS has 1 tra	ade(s)															
Sub-Totals	3	158.50	2	142.50	89.91%	1		16.00	10.09%	0	0.00	0.00%	0	0.00	0.00%	10.09%
	F	OUNDATIO	ON STI	RUCTURE	S, INC.											

REPLACEMENT PARKING GARAGE DECEMBER 2014

	7	otal	I	Majority Ma	le	I	Min	ority Male		Ма	jority Fema	ale	Mir	nority Fema	ale Total	Min + Fem
	#	Hrs	#	Hrs	%	#		Hrs	%	#	Hrs	%	#	Hrs	% Pe	rcentage
LABORER	2	117.00	2	117.00	100.00%		0	0.00	0.00%	0	0.00	0.00%	0	0.00	0.00%	0.00%
OPER. ENGINEER	3	230.50	2	123.00	53.36%		1	107.50	46.64%	0	0.00	0.00%	0	0.00	0.00%	46.64%
FOUNDATION STRUCTUR	RES, INC.	has 2 trade(s)														
Sub-Totals	5	347.50	4	240.00	69.06%	1		107.50	30.94%	0	0.00	0.00%	0	0.00	0.00%	30.94%
		GEPP	ERT I	BROS., INC) .											
LABORER	19	5,718.50	10	4,785.50	83.68%		9	933.00	16.32%	0	0.00	0.00%	0	0.00	0.00%	16.32%
OILER	1	121.50	0	0.00	0.00%		1	121.50	100.00%	0	0.00	0.00%	0	0.00	0.00%	100.00%
OPER. ENGINEER	19	3,670.50	12	2,070.50	56.41%		7	1,600.00	43.59%	0	0.00	0.00%	0	0.00	0.00%	43.59%
TEAMSTER	9	1,059.25	4	255.00	24.07%		5	804.25	75.93%	0	0.00	0.00%	0	0.00	0.00%	75.93%
GEPPERT BROS., INC. ha	s 4 trade(s	s)														
Sub-Totals	48	10,569.75	26	7,111.00	67.28%	22	;	3,458.75	32.72%	0	0.00	0.00%	0	0.00	0.00%	32.72%
		GLAZIN	G COI	NCEPTS, L	LC.											
GLAZIER	8	302.00	7	246.00	81.46%		1	56.00	18.54%	0	0.00	0.00%	0	0.00	0.00%	18.54%
GLAZING CONCEPTS, LL	C. has 1 tr	ade(s)														
Sub-Totals	8	302.00	7	246.00	81.46%	1		56.00	18.54%	0	0.00	0.00%	0	0.00	0.00%	18.54%
		MAJEK	FIRE	PROTECTI	ON											
SPRINKLERFITTER	2	80.00	2	80.00	100.00%		0	0.00	0.00%	0	0.00	0.00%	0	0.00	0.00%	0.00%
MAJEK FIRE PROTECTIO	N has 1 tra	ade(s)														
Sub-Totals	2	80.00	2	80.00 1	00.00%	0		0.00	0.00%	0	0.00	0.00%	0	0.00	0.00%	0.00%
		MAYFIELD	SITE	CONTRAC	TORS											
LABORER	7	904.00	3	488.00	53.98%		4	416.00	46.02%	0	0.00	0.00%	0	0.00	0.00%	46.02%

REPLACEMENT PARKING GARAGE DECEMBER 2014

	T	otal		Majority Ma	ale	/	Min	ority Male	•	Ма	jority Fem	ale	Min	ority Fema	ale Tot	al Min + Fem
	#	Hrs	#	Hrs	%	#		Hrs	%	#	Hrs	%	#	Hrs	% F	Percentage
OPER. ENGINEER	5	800.00	4	776.00	97.00%		1	24.00	3.00%	0	0.00	0.00%	0	0.00	0.00%	3.00%
MAYFIELD SITE CONTRAC	TORS ha	as 2 trade(s)														
Sub-Totals	12	1,704.00	7	1,264.00	74.18%	5		440.00	25.82%	0	0.00	0.00%	0	0.00	0.00%	25.82%
			MD S	TEEL												
IRON WORKER	1	8.00	1	8.00	100.00%		0	0.00	0.00%	0	0.00	0.00%	0	0.00	0.00%	0.00%
MD STEEL has 1 trade(s)																
Sub-Totals	1	8.00	1	8.00 ′	100.00%	0		0.00	0.00%	0	0.00	0.00%	0	0.00	0.00%	0.00%
		MOLLY	CON	ISTRUCTION	ON											
BRICK LAYER	3	88.00	3	88.00	100.00%		0	0.00	0.00%	0	0.00	0.00%	0	0.00	0.00%	0.00%
CARPENTER	15	2,556.00	14	2,540.00	99.37%		1	16.00	0.63%	0	0.00	0.00%	0	0.00	0.00%	0.63%
CEMENT MASON	18	636.00	12	576.50	90.64%		6	59.50	9.36%	0	0.00	0.00%	0	0.00	0.00%	9.36%
LABORER	16	1,162.00	10	159.00	13.68%		6	1,003.00	86.32%	0	0.00	0.00%	0	0.00	0.00%	86.32%
OPER. ENGINEER	5	81.50	4	73.50	90.18%		1	8.00	9.82%	0	0.00	0.00%	0	0.00	0.00%	9.82%
MOLLY CONSTRUCTION h	as 5 trade	e(s)														
Sub-Totals	57	4,523.50	43	3,437.00	75.98%	14		1,086.50	24.02%	0	0.00	0.00%	0	0.00	0.00%	24.02%
	ON	IOFRIO'S P	RECA	ST SERVI	CES, INC.											
CEMENT MASON	1	412.00	1	412.00	100.00%		0	0.00	0.00%	0	0.00	0.00%	0	0.00	0.00%	0.00%
LABORER	3	1,106.00	0	0.00	0.00%		3	1,106.00	100.00%	0	0.00	0.00%	0	0.00	0.00%	100.00%
MASON	1	252.00	1	252.00	100.00%		0	0.00	0.00%	0	0.00	0.00%	0	0.00	0.00%	0.00%
ONOFRIO'S PRECAST SER	RVICES, I		e(s)													
Sub-Totals	5	1,770.00	2	664.00	37.51%	3		1,106.00	62.49%	0	0.00	0.00%	0	0.00	0.00%	62.49%

REPLACEMENT PARKING GARAGE DECEMBER 2014


	T	otal	I	Majority Ma	ıle	I	Min	ority Male)	Ма	ajority Fema	ale	Min	ority Fema	ale To	tal Min + Fem
	#	Hrs	#	Hrs	%	#		Hrs	%	#	Hrs	%	#	Hrs	%	Percentage
		PBA CO	NSTR	UCTION, II	NC.					1						
IRON WORKER	15	667.00	13	497.00	74.51%		2	170.00	25.49%	0	0.00	0.00%	0	0.00	0.00%	25.49%
PBA CONSTRUCTION,	INC. has 1 tra	ade(s)														
Sub-Totals	15	667.00	13	497.00	74.51%	2		170.00	25.49%	0	0.00	0.00%	0	0.00	0.00%	25.49%
	PHIL	ADELPHIA	CARP	ENTRY SY	'STEMS, L	.P										
CARPENTER	7	826.00	6	488.00	59.08%		1	338.00	40.92%	0	0.00	0.00%	0	0.00	0.00%	40.92%
LABORER	2	48.00	1	8.00	16.67%		1	40.00	83.33%	0	0.00	0.00%	0	0.00	0.00%	83.33%
TAPER	1	73.00	1	73.00	100.00%		0	0.00	0.00%	0	0.00	0.00%	0	0.00	0.00%	0.00%
PHILADELPHIA CARPE	NTRY SYST	EMS, LP has 3	trade(s	:)												
Sub-Totals	10	947.00	8	569.00	60.08%	2		378.00	39.92%	0	0.00	0.00%	0	0.00	0.00%	39.92%
		PHILAD	ELPH	IA D & M, II	NC.					<u>i</u>						
LABORER	1	8.00	1	8.00	100.00%		0	0.00	0.00%	0	0.00	0.00%	0	0.00	0.00%	0.00%
PLASTERER	1	8.00	1	8.00	100.00%		0	0.00	0.00%	0	0.00	0.00%	0	0.00	0.00%	0.00%
PHILADELPHIA D & M,	INC. has 2 tra	ade(s)														
Sub-Totals	2	16.00	2	16.00 1	00.00%	0		0.00	0.00%	0	0.00	0.00%	0	0.00	0.00%	0.00%
		PRECA	ST SE	RVICES, II	NC]						
IRON WORKER	12	3,349.50	7	1,888.50	56.38%		5	1,461.00	43.62%	0	0.00	0.00%	0	0.00	0.00%	43.62%
OPER. ENGINEER	3	674.50	2	642.50	95.26%		1	32.00	4.74%	0	0.00	0.00%	0	0.00	0.00%	4.74%
SURVEYOR	1	69.00	1	69.00	100.00%		0	0.00	0.00%	0	0.00	0.00%	0	0.00	0.00%	0.00%
PRECAST SERVICES,	INC has 3 trad	de(s)														
Sub-Totals	16	4,093.00	10	2,600.00	63.52%	6		1,493.00	36.48%	0	0.00	0.00%	0	0.00	0.00%	36.48%

REPLACEMENT PARKING GARAGE DECEMBER 2014

	T	otal	٨	lajority Mai	le		Mind	ority Male)	Ma	jority Fem	ale	Min	nority Fema	ale Tota	l Min + Fem
	#	Hrs	#	Hrs	%	#		Hrs	%	#	Hrs	%	#	Hrs	% Po	ercentage
		RIVER I	МЕСН	ANICAL, IN	IC.											
PLUMBER	1	76.00	1	76.00	100.00%		0	0.00	0.00%	0	0.00	0.00%	0	0.00	0.00%	0.00%
STEAMFITTER	9	831.00	8	787.00	94.71%		1	44.00	5.29%	0	0.00	0.00%	0	0.00	0.00%	5.29%
RIVER MECHANICAL, I	NC. has 2 tra	de(s)														
Sub-Totals	10	907.00	9	863.00	95.15%	1		44.00	4.85%	0	0.00	0.00%	0	0.00	0.00%	4.85%
	F	ROBERT GA	NTER	CONTRAC	CTORS					1						
CARPENTER	1	11.50	1	11.50	100.00%		0	0.00	0.00%	0	0.00	0.00%	0	0.00	0.00%	0.00%
ROOFER	2	42.00	1	21.00	50.00%		1	21.00	50.00%	0	0.00	0.00%	0	0.00	0.00%	50.00%
SHEETMETAL	1	11.50	1	11.50	100.00%		0	0.00	0.00%	0	0.00	0.00%	0	0.00	0.00%	0.00%
ROBERT GANTER CON	VTRACTORS	has 3 trade(s)														
Sub-Totals	4	65.00	3	44.00	67.69%	1		21.00	32.31%	0	0.00	0.00%	0	0.00	0.00%	32.31%
		SAF	ESPAN	N PA, LLC												
CARPENTER	10	472.00	8	397.00	84.11%		2	75.00	15.89%	0	0.00	0.00%	0	0.00	0.00%	15.89%
SAFESPAN PA, LLC ha	s 1 trade(s)															
Sub-Totals	10	472.00	8	397.00	34.11%	2		75.00	15.89%	0	0.00	0.00%	0	0.00	0.00%	15.89%
	SCH	NELL CON	TRACT	ING SERV	/ICES, LL	С				1						
CAULKER	2	16.00	0	0.00	0.00%		2	16.00	100.00%	0	0.00	0.00%	0	0.00	0.00%	100.00%
CEMENT MASON	2	18.00	0	0.00	0.00%		2	18.00	100.00%	0	0.00	0.00%	0	0.00	0.00%	100.00%
LABORER	2	82.00	0	0.00	0.00%		2	82.00	100.00%	0	0.00	0.00%	0	0.00	0.00%	100.00%
MASON	2	136.00	0	0.00	0.00%		2	136.00	100.00%	0	0.00	0.00%	0	0.00	0.00%	100.00%

REPLACEMENT PARKING GARAGE DECEMBER 2014

		Total	/	Majority Mal	e		Minority Ma	'e	M	ajority Fema	ale	Min	ority Fem	ale	Total N	/lin + Fem
	#	Hrs	#	Hrs	%	#	Hrs	%	#	Hrs	%	#	Hrs	%	Perd	entage
SCHNELL CONT	RACTING SERVIC	ES, LLC has 4	trade(s)													
Sub-Totals	8	252.00	0	0.00	0.00%	8	252.00	100.00%	0	0.00	0.00%	0	0.00	(0.00%	100.00%
Grand Total	261	30,419.25	183	20,632.5	0 67.83%	77	9,778.75	32.15%	1	8.00	0.03%	0	0.00	0.00%		32.17%



	Total	Maj	iority Male	9	٨	Inority Mal	е	Maj	ority Fem	ale	Mino	rity Fema	le	Min and
	Hrs	#	Hrs	%	#	Hrs	%	#	Hrs	%	#	Hrs	%	Fem %
	BRICK LAYER													
BALZEREIT	MARTIN		32.00											
GREEN	JOHN		24.00											
ZANCHUCK	TERRENCE		32.00											
Sub-Totals	88.00	3	88.00	100.00%	0	0.00	0.00%	0	0.00	0.00%	0	0.00	0.00%	0.009
BRICK LAYER h	as 3 craftworkers													
	CARPENTER													
AUBLE	WILLIAM		16.00											
BEALE	DYSHEA					338.00								
BEDNARCHIK	MICHAEL		9.50											
BURGHEN, II	RAYMOND		8.00											
CALLEN	KEITH		266.50											
CANTIENI	JEAN-MARC		8.00											
CIAMAICHELO	RICHARD		18.00											
COPELAND	CHRISTOPHER		204.00											
COPELAND	NICHOLAS		6.00											
CURTIS	EDWARD		372.00											
DAVIS	MICHAEL		16.00											
DONOVAN	BRIAN		16.00											
FEDERICO	RICHARD		258.00											
GIANARIS	DANIEL		192.00											
GILLESPIE	JOSEPH		419.50											
GIORDANO, III	ANTHONY		34.00											
GORDON	BRIAN		239.50											

	Total	Majority	⁄ Male	٨	Minority Ma	le	Maj	ority Fen	nale	Mino	ority Fem	ale	Min and
	Hrs	# H	rs %	#	Hrs	%	#	Hrs	%	#	Hrs	%	Fem %
GREGORY	JAMES	2	15.50										
HANE, JR.	WILLIAM		16.00										
HARRIS	CRAIG		8.00										
HELVERSON	MATTHEW	1	65.50										
JAMES	MARVIN		16.00										
KENNY	NICHOLAS	1	13.50										
LEES	STEPHEN		61.00										
LOCKWOOD	DAVID		56.00										
LUDWIG	CHARLES		11.50										
MATTOX	TIMOTHY		12.00										
MCCULLOUGH	LEO		23.00										
MCGINNIS	NEIL		21.00										
MCGOVERN	JEFFREY		24.00										
MCPOYLE	ROBERT		18.00										
MURAVSKY	JOSEPH	2	47.50										
NEELS	RYAN				16.00)							
PIZZELLI	DANIEL		8.00										
PIZZULO	LOUIS		16.00										
POLL	KEVIN		40.00										
RIVERA	JULIO				40.00)							
SHALON	MICHAEL		16.00										
SPAGNA	RICHARD		90.00										
STANTON	MICHAEL	1	53.00										
SUDLER, SR.	ANTHONY				35.00)							
THOMPSON	DAVID	1	73.00										

	Total	Ma	ajority Male		M	linority Male	•	Majo	ority Fema	ale	Minor	rity Fema	le	Min and
	Hrs	#	Hrs	%	#	Hrs	%	#	Hrs	%	#	Hrs	%	Fem %
TRAUGER	ROBB		225.00											
TROISE	KEVIN		27.00											
TROUT	BRYAN		4.00											
VANNICOLA	MICHAEL		191.00											
Sub-Totals	4,463.50	42	4,034.50	90.39%	4	429.00	9.61%	0	0.00	0.00%	0	0.00	0.00%	9.61%
CARPENTER ha	s 46 craftworkers													
	CAULKER													
MORENO	RUPERTO					8.00								
RAMIREZ	GUSTAVO					8.00								
Sub-Totals	16.00	0	0.00	0.00%	2	16.00	100.00%	0	0.00	0.00%	0	0.00	0.00%	100.00%
CAULKER has 2	craftworkers													
	CEMENT MASON													
ACHEY	DOUGLAS		75.50											
ANDERSON	CALVIN					28.00								
ANDRUZZI	FRANKLIN		9.00											
ANDRUZZI	JOSEPH					9.50								
CAPRON	CHRISTOPHER		33.50											
CASSIA	SANTO		5.50											
CAUCCI, SR.	WAYNE		50.00											
COYNE	FRANCIS		32.00											
DAY	JEFFREY		297.50											
DONLEN, JR.	KEVIN		8.00											
GALLAGHER	SHAWN		34.00											
GENOVESE, JR.	PAUL		11.00											

	Total	Ma	jority Male		Μ	inority Male	•	Maj	ority Fem	ale	Minc	rity Fema	ile	Min and
	Hrs	#	Hrs	%	#	Hrs	%	#	Hrs	%	#	Hrs	%	Fem %
KLINE	NEAL		11.00											
MCCRAY	ALLEN					8.00								
MIKE	JOHN					9.50								
PAINTER, JR.	ROBERT		9.50											
ROGERS, JR.	WILSON					9.50								
SHARP	THOMAS		412.00											
VARGAS	DANNY					4.00								
WALKER	ZANAS					9.00								
Sub-Totals	1,066.00	13	988.50	92.73%	7	77.50	7.27%	0	0.00	0.00%	0	0.00	0.00%	7.279
CEMENT MASON	has 20 craftworkers													
	ELECTRICIAN													
BOYNTON	WILLIAM		164.00											
DICESARE	RICHARD					185.50								
GORELICK, JR.	PATRICK		168.00											
LEE	MICHAEL		13.50											
MCALLISTER, JR.	JOHN		21.50											
MOLLE	GREGORY		196.00											
OLIVIERI	LOUIS		28.00											
PALAGE	MARK		591.50											
PENROSE, JR.	KENNETH					364.50								
RAPPO	RICHARD		13.50											
THOMAS	ROBERT		7.00											
UBELE	DANIEL		105.00											
WILKINS, III	ROBERT					277.00								

	Total	Ma	ajority Male	•	M	inority Male	•	Maj	ority Fema	ale	Mino	ority Fema	le	Min and
	Hrs	#	Hrs	%	#	Hrs	%	#	Hrs	%	#	Hrs	%	Fem %
Sub-Totals	2,135.00	10	1,308.00	61.26%	3	827.00	38.74%	0	0.00	0.00%	0	0.00	0.00%	38.74%
ELECTRICIAN I	has 13 craftworkers													
	GLAZIER													
BEIGHLEY	RYAN		64.00											
BRINKMAN	WILLIAM		56.00											
ELMER	JEFFREY		16.00											
GOSNELL	ALLEN		8.00											
PAGAN	GILBERTO					56.00								
RIENDEAU, II	JEFFREY		16.00											
USLIN	RICHARD		16.00											
WEYLER	ERIC		70.00											
Sub-Totals	302.00	7	246.00	81.46%	1	56.00	18.54%	0	0.00	0.00%	0	0.00	0.00%	18.54%
GLAZIER has 8	craftworkers													
	INSULATOR													
KUHN	STEPHEN		76.00											
Sub-Totals	76.00	1	76.00	100.00%	0	0.00	0.00%	0	0.00	0.00%	0	0.00	0.00%	0.00%
INSULATOR ha	s 1 craftworkers													
	IRON WORKER													
ALT	RYAN		10.00											
ANTHONY	JEFFREY		285.50											
BURRELL	COURTNEY					304.50								
CAHILL	DANIEL		16.00											
CROMWELL	NAKIAN					291.50								
FEHRE	JAMES		44.00											

	Total	Majority Ma	le	Minority Ma	ale	Мајо	ority Fen	nale	Mino	ority Fem	ale	Min and
	Hrs	# Hrs	% #	Hrs	%	#	Hrs	%	#	Hrs	%	Fem %
FLOOD	MICHAEL	344.00										
GINION	DANIEL	2.00										
GRAY	MICHAEL	66.00										
HART	MICHAEL	360.00										
HEATH	BRADLEY	9.00										
HELLINGS, JR.	WILLIAM	240.50										
JONES	ELIHUE			213.50	0							
JOYCE	FRANK	91.00										
KANE	MATTHEW	267.50										
KLOSINSKI	MICHAEL	9.00										
LONGO	MICHAEL	89.00										
MARKER	WILLIAM	70.00										
MCGARRITY	DANIEL			8.0	0							
MISSAR	DANIEL	10.00										
NEILSON	JOHN	4.00										
RIZZO	ADAM	96.00										
RODRIGUEZ, III	EDWARD			264.0	0							
ROSATI	NICOLA	147.50										
SANTIAGO	RAYMOND			387.5	0							
SIEMION	WILLIAM	243.50										
SOCKER	THOMAS	8.00										
STEPHENS	MICHAEL			162.0	0							
STRAIN	DONALD	11.00										
TAPHORN, JR.	RICHARD	68.00										

	Total	Ma	ajority Ma	le	M	linority Ma	le	Maj	iority Fem	ale	Mino	ority Fema	le	Min and
	Hrs	#	Hrs	%	#	Hrs	%	#	Hrs	%	#	Hrs	%	Fem %
Sub-Totals	4,122.50	23	2,491.50	60.44%	7	1,631.00	39.56%	0	0.00	0.00%	0	0.00	0.00%	39.56%
IRON WORKER	? has 30 craftworkers													
	LABORER													
ADAMO	VITO		93.00											
AGUILAR	ANDY					368.00								
BOTTO, IV	JOSEPH		1,272.50											
BRAXTON	DESHAWN		8.00											
BRAXTON	MAURY		24.00											
BRAXTON	JEFFERY					16.00								
BUREMS, JR.	DONALD					152.00	ı							
CARR	ROBERT		24.00											
CELLINESI	JOSEPH		9.00											
CINKOWSKI	JOHN		16.00											
CITRONE	JOHN		40.00											
CLANTON	MAURICE					374.00								
CLARE, JR.	JOSEPH		136.50											
CLEMENT	LOUIS		8.00											
COLON	ELLIOT					258.00								
CONN	JAMES		434.00											
CONNOLLY	MATTHEW		48.50											
DEJESUS	ANGEL					149.50								
DEMARCO	PAUL		16.00											
ELDRIDGE	HARUN					40.00	ı							
EVANS	ROSS		66.00											

	Total	I	Majority Male		I	Minority Ma	le	Мај	iority Fen	nale	M	linority F	emale	Min and
	Hrs	#	Hrs	%	#	Hrs	%	#	Hrs	%	#	Hr	s %	Fem %
FITZPATRICK	RAYMOND		108.00											
GERBOLLI	AHMET		8.50)										
GRANDINETTI	ALBERT		408.00)										
GRIFFIN	GREGORY		54.00)										
HABER	KYLE		158.00	1										
HERNANDEZ	CARLOS					210.00)							
JOHNSON	COREY		8.00	1										
JONES	JEFFREY					374.00)							
LAGARES	LUIS					40.00)							
LAMPLUGH	MICHAEL					13.00)							
LASSITER	ANWAR					32.00)							
LEMUS	JOSUE					32.00)							
LOPEZ	LUIS					119.00)							
LOPEZ	HUMBERTO					40.00)							
LOPEZ-GONZALE	FELICITO					5.50)							
LOUCKS	KYLE		8.00	1										
LUCAS	MELVIN					345.50)							
MALOVRH	RYAN		141.00)										
MARANO	JOSEPH		11.50)										
MATTHEWS	TITUS					24.00)							
PATRICK	GARY		1,375.00)										
PEREZ	PABLO		48.00)										
PILLOUE	MICHAEL		8.00)										
REASON	LAWRENCE					358.00)							
RIVERA	PETER					8.00)							

	Total	Ma	ajority Male		М	inority Male)	Maj	ority Fema	ale	Mino	rity Fema		Min and
	Hrs	#	Hrs	%	#	Hrs	%	#	Hrs	%	#	Hrs	%	Fem %
RIVERS	THOMAS		8.00											
ROBINSON	LAMONTE					123.00								-
ROSS	DOMINIC					394.50								
ROZIER	JUAN		8.00											
SEGARS	SAMUEL					16.00								
SESSOMS	CARL		1,218.50											
SMALL	LESTER		8.00											
SORIANO	GILBERTO					26.00								
SPEAKS	DANNY					16.00								
THOMAS	DONALD					190.00								
TURNER	PARBRON					8.00								
TYLER	SHONDELLE					16.00								
VERAS	PABLO					56.00								
WARD	JEREMY		40.00											
WILLIS	ALFRED					24.00								
WYNNE	DANIELLE								8.00					
YANDRISEVITZ	MARK		11.00											
Sub-Totals	9,661.00	32	5,825.00	60.29%	30	3,828.00	39.62%	1	8.00	0.08%	0	0.00	0.00%	39.71%
LABORER has 6	3 craftworkers													
	MASON													
BRAVO	MARGARITO					72.00								
PRYKOWSKI	ROBERT		252.00											
VAZQUEZ	FELIX					64.00								

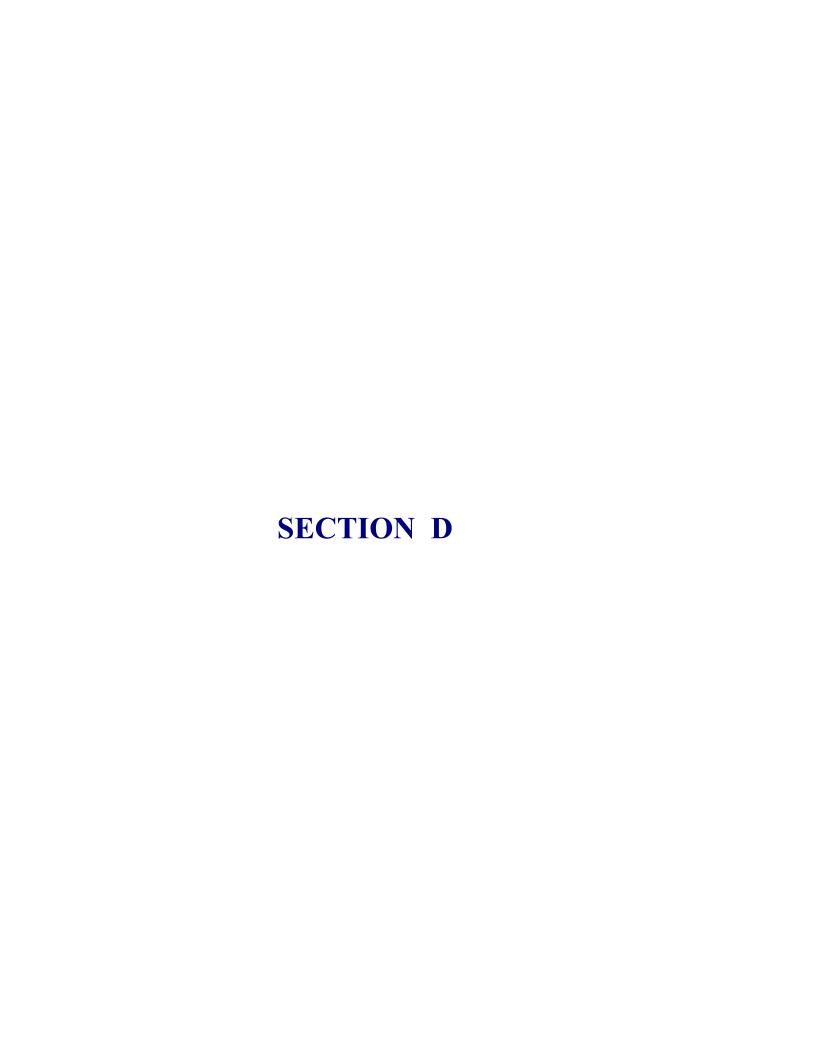
	Total	Ma	ajority Mal	е	٨	Minority Mal	9	Maj	ority Fema	ale	Mino	rity Fema	le	Min and
	Hrs	#	Hrs	%	#	Hrs	%	#	Hrs	%	#	Hrs	%	Fem %
Sub-Totals	388.00	1	252.00	64.95%	2	136.00	35.05%	0	0.00	0.00%	0	0.00	0.00%	35.059
MASON has 3 c	raftworkers													
	OILER													
LOZADA	ENRIQUE		•			121.50								
Sub-Totals	121.50	0	0.00	0.00%	1	121.50	100.00%	0	0.00	0.00%	0	0.00	0.00%	100.009
OILER has 1 cra	ftworkers													
	OPER. ENGINEER													
ALEXANDER	BRADLEY					24.00								
ALTMILLER	GARY		432.00											
BOSTWICK	FRANCIS		780.50											
BROWN	CHRISTOPHER		8.00											
BURGOS	DANIEL					21.00								
CUBERO	CHARLES					5.00								
CUNNINGHAM	BRIAN		108.00											
DAVIS	ALPHONSO					748.00								
EDELMAN	NICHOLAS		15.00											
EDEN	BRIAN		8.00											
EVERNHAM	ROBERT		211.00											
FITZPATRICK	SEAN		35.00											
FOX	JOHN		338.50											
GARCIA	DAMIAN					38.00								
GILMORE, III	FRANK		73.00											
HAWTHORNE	WALTER					389.50								
HERON	TODD		136.00											

	Total	Ma	ajority Male		M	linority Male	•	Majo	rity Fem	ale	Mino	rity Fema	ale	Min and
	Hrs	#	Hrs	%	#	Hrs	%	#	Hrs	%	#	Hrs	%	Fem %
JOHNSON	DAVID					8.00								
KALMES, JR.	WILLIAM		48.00											
KATZ	BRYAN		6.00											
KEYSER	JOHN		16.00											
LOZZI	ANTHONY		291.00											
LUCISANO	FRANK		59.00											
MCCREADY, SR.	JOSEPH		281.00											
MILLER	WADE		16.00											
PADRO	ANGEL					99.00								
PIERCE	ROBERT		88.00											
PORTER	WILLIAM		252.00											
RAMBO	LOUIS		19.50											
ROBERSON	DERRICK					107.50								
ROSS	MARK		32.00											
SAMONTE	SHERWIN					299.50								
SANCHEZ, III	GERMAN		304.00											
SHIHADEH	NIJMEH					32.00								
STANTON	THOMAS		24.00											
TESCHNER	TIM		120.00											
Sub-Totals	5,473.00	25	3,701.50	67.63%	11	1,771.50	32.37%	0	0.00	0.00%	0	0.00	0.00%	32.37%
OPER. ENGINEE	R has 36 craftworkers													
	PLASTERER													
PENCOOK	KENNETH		8.00											

	Total	Ма	jority Male	9	Mi	nority Male		Maj	ority Fema	ale	Mino	rity Fema	le	Min and
	Hrs	#	Hrs	%	#	Hrs	%	#	Hrs	%	#	Hrs	%	Fem %
Sub-Totals	8.00	1	8.00	100.00%	0	0.00	0.00%	0	0.00	0.00%	0	0.00	0.00%	0.00%
PLASTERER has	s 1 craftworkers													
	PLUMBER													
LARMOUR	ANDREW		76.00											
MCINTOSH	ENELL					16.00								
MURPHY	JOSEPH		32.00											
POWELL	TERRENCE		110.50											
Sub-Totals	234.50	3	218.50	93.18%	1	16.00	6.82%	0	0.00	0.00%	0	0.00	0.00%	6.82%
PLUMBER has 4	craftworkers													
	ROOFER													
BAYLOR	KAREEM		_			21.00								
BENDER	MICHAEL		21.00											
Sub-Totals	42.00	1	21.00	50.00%	1	21.00	50.00%	0	0.00	0.00%	0	0.00	0.00%	50.00%
ROOFER has 2 c	eraftworkers													
	SHEETMETAL													
BLANSKI	NATHAN		48.00											
GRAEFF	MATTHEW		5.50											
KRUMENACKER	MICHAEL		11.50											
LORAH	BRIAN		6.50											
WEAVER	SETH		38.50											
Sub-Totals	110.00	5	110.00	100.00%	0	0.00	0.00%	0	0.00	0.00%	0	0.00	0.00%	0.00%
SHEETMETAL ha	as 5 craftworkers													
	SPRINKLERFITTER													

	Total	Мај	iority Male)	Mi	Minority Male			ority Fema	ale	Minc	rity Fema	le	Min and
	Hrs	#	Hrs	%	#	Hrs	%	#	Hrs	%	#	Hrs	%	Fem %
MCCLOSKY	JOSEPH		40.00											
O'BRIEN	JOHN		40.00											
Sub-Totals	80.00	2	80.00	100.00%	0	0.00	0.00%	0	0.00	0.00%	0	0.00	0.00%	0.00%
SPRINKLERFITTE	ER has 2 craftworkers													
	STEAMFITTER													
ANDRUSCAVAGE	EDWARD		27.00											
COLE	THOMAS		100.00											
GALLAGHER	MATT		8.00											
HABERLE	DAVE		91.00											
HAMILTON, JR.	SAMUEL		56.00											
KING	MARTIN		101.00											
KINKY	JAMES		26.00											
MARTINEZ	NELSON					44.00								
NALLY	JAMES		378.00											
Sub-Totals	831.00	8	787.00	94.71%	1	44.00	5.29%	0	0.00	0.00%	0	0.00	0.00%	5.29%
STEAMFITTER ha	s 9 craftworkers													
	SURVEYOR													
SMITH	SCOTT		69.00											
Sub-Totals	69.00	1	69.00	100.00%	0	0.00	0.00%	0	0.00	0.00%	0	0.00	0.00%	0.00%
SURVEYOR has 1	craftworkers													
	TAPER													
DAVIS	WILLIAM		73.00											
Sub-Totals TAPER has 1 craft	73.00	1	73.00	100.00%	0	0.00	0.00%	0	0.00	0.00%	0	0.00	0.00%	0.00%

	Total	М	lajority Male	•	M	inority Male	9	Majo	ority Fema	ale	Mino	ority Fema		Min and
	Hrs	#	Hrs	%	#	Hrs	%	#	Hrs	%	#	Hrs	%	Fem %
	TEAMSTER													
ARMSTEAD	HOWARD					70.00								
DOLAN, JR.	JOSEPH		16.00											
FRANCIS	DERRICK					344.75								
KEARNS	NATHAN					8.00								
LIGHTCAP	JOHN					32.50								
MOON	JAMES					349.00								
ОТТО	DENNIS		94.50											
ROST, JR.	WILLIAM		69.00											
WALSH	PAUL		75.50											
Sub-Totals	1,059.25	4	255.00	24.07%	5	804.25	75.93%	0	0.00	0.00%	0	0.00	0.00%	75.93%
TEAMSTER has	9 craftworkers													
Grand Total	30,419.25	183	20,632.50	67.83%	76	9,778.75	32.15%	1	8.00	0.03%	0	0.00	0.00%	32.17%
Grand total - ther	e are 260 craftworkers			'		•		'	'	•		'		



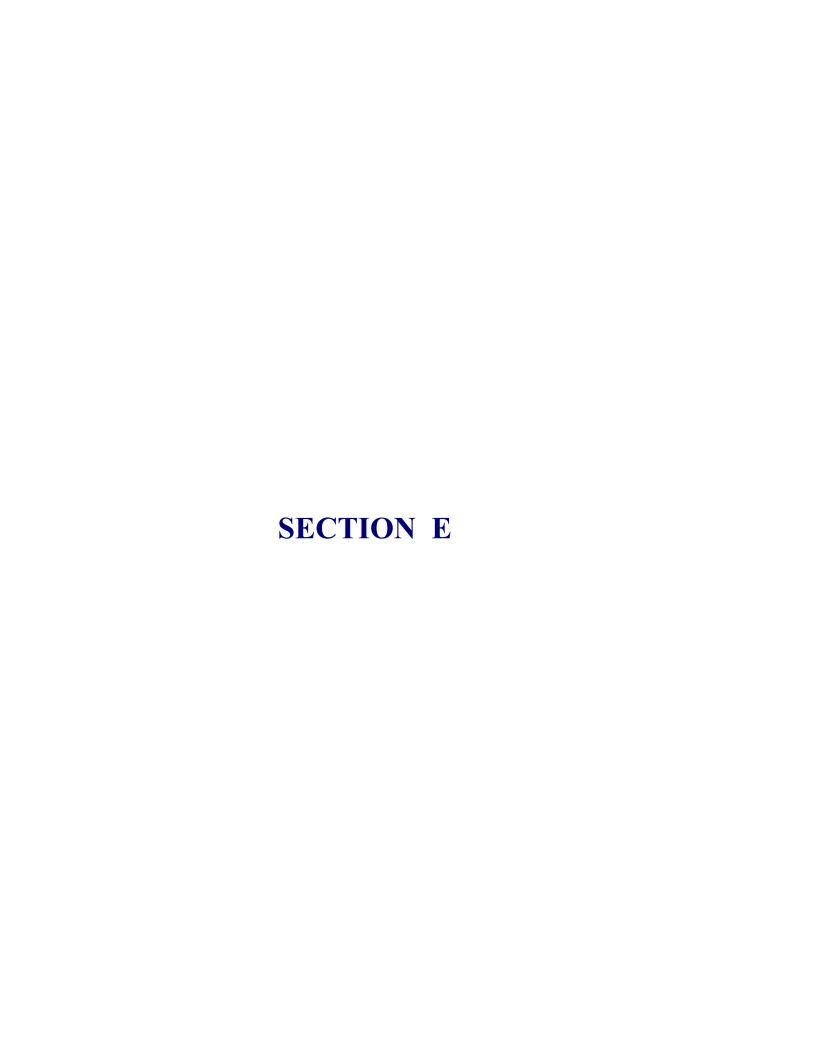
REPLACEMENT PARKING GARAGE DECEMBER 2014 MONTHLY REPORT

PERSON HOURS AND ACCUMULATIVE PERCENTAGES FOR MINORITY MALE WORKERS

THIS MONTH

PROJECT-TO-DATE

Trade	Total Hrs	Min Male Hrs	Min Male%	Total Hrs	Min Male Hrs	Min Male%
BRICK LAYER	0.00	0.00	0.00%	88.00	0.00	0.00%
CARPENTER	447.00	0.00	0.00%	4,463.50	429.00	9.61%
CAULKER	0.00	0.00	0.00%	16.00	16.00	100.00%
CEMENT MASON	292.00	17.50	5.99%	1,066.00	77.50	7.27%
ELECTRICIAN	585.50	277.00	47.31%	2,135.00	827.00	38.74%
GLAZIER	302.00	56.00	18.54%	302.00	56.00	18.54%
INSULATOR	24.00	0.00	0.00%	76.00	0.00	0.00%
IRON WORKER	1,132.50	392.00	34.61%	4,122.50	1,631.00	39.56%
LABORER	638.50	622.00	97.42%	9,661.00	3,828.00	39.62%
MASON	146.00	0.00	0.00%	388.00	136.00	35.05%
OILER	0.00	0.00	0.00%	121.50	121.50	100.00%
OPER. ENGINEER	154.50	8.00	5.18%	5,473.00	1,771.50	32.37%
PLASTERER	0.00	0.00	0.00%	8.00	0.00	0.00%
PLUMBER	0.00	0.00	0.00%	234.50	16.00	6.82%
ROOFER	0.00	0.00	0.00%	42.00	21.00	50.00%
SHEETMETAL	32.00	0.00	0.00%	110.00	0.00	0.00%
SPRINKLERFITTER	80.00	0.00	0.00%	80.00	0.00	0.00%
STEAMFITTER	194.00	0.00	0.00%	831.00	44.00	5.29%
SURVEYOR	0.00	0.00	0.00%	69.00	0.00	0.00%
TAPER	0.00	0.00	0.00%	73.00	0.00	0.00%
TEAMSTER	0.00	0.00	0.00%	1,059.25	804.25	75.93%
Total	4,028.00	1,372.50	34.07%	30,419.25	9,778.75	32.15%
LESS LABORERS	638.50	622.00	97.42%	9,661.00	3,828.00	39.62%
TOTAL SKILLED	3,389.50	750.50	22.14%	20,758.25	5,950.75	28.67%



REPLACEMENT PARKING GARAGE DECEMBER 2014 MONTHLY REPORT

PERSON HOURS AND ACCUMULATIVE PERCENTAGES FOR MINORITY FEMALE WORKERS

THIS MONTH

PROJECT-TO-DATE

Trade	Total Hrs	MinFemHrs	Min Fem%	Total Hrs	MinFemHrs	Min Fem%
BRICK LAYER	0.00	0.00	0.00%	88.00	0.00	0.00%
CARPENTER	447.00	0.00	0.00%	4,463.50	0.00	0.00%
CAULKER	0.00	0.00	0.00%	16.00	0.00	0.00%
CEMENT MASON	292.00	0.00	0.00%	1,066.00	0.00	0.00%
ELECTRICIAN	585.50	0.00	0.00%	2,135.00	0.00	0.00%
GLAZIER	302.00	0.00	0.00%	302.00	0.00	0.00%
INSULATOR	24.00	0.00	0.00%	76.00	0.00	0.00%
IRON WORKER	1,132.50	0.00	0.00%	4,122.50	0.00	0.00%
LABORER	638.50	0.00	0.00%	9,661.00	0.00	0.00%
MASON	146.00	0.00	0.00%	388.00	0.00	0.00%
OILER	0.00	0.00	0.00%	121.50	0.00	0.00%
OPER. ENGINEER	154.50	0.00	0.00%	5,473.00	0.00	0.00%
PLASTERER	0.00	0.00	0.00%	8.00	0.00	0.00%
PLUMBER	0.00	0.00	0.00%	234.50	0.00	0.00%
ROOFER	0.00	0.00	0.00%	42.00	0.00	0.00%
SHEETMETAL	32.00	0.00	0.00%	110.00	0.00	0.00%
SPRINKLERFITTER	80.00	0.00	0.00%	80.00	0.00	0.00%
STEAMFITTER	194.00	0.00	0.00%	831.00	0.00	0.00%
SURVEYOR	0.00	0.00	0.00%	69.00	0.00	0.00%
TAPER	0.00	0.00	0.00%	73.00	0.00	0.00%
TEAMSTER	0.00	0.00	0.00%	1,059.25	0.00	0.00%
Total	4,028.00	0.00	0.00%	30,419.25	0.00	0.00%
LESS LABORERS	638.50	0.00	0.00%	9,661.00	0.00	0.00%
TOTAL SKILLED	3,389.50	0.00	0.00%	20,758.25	0.00	0.00%



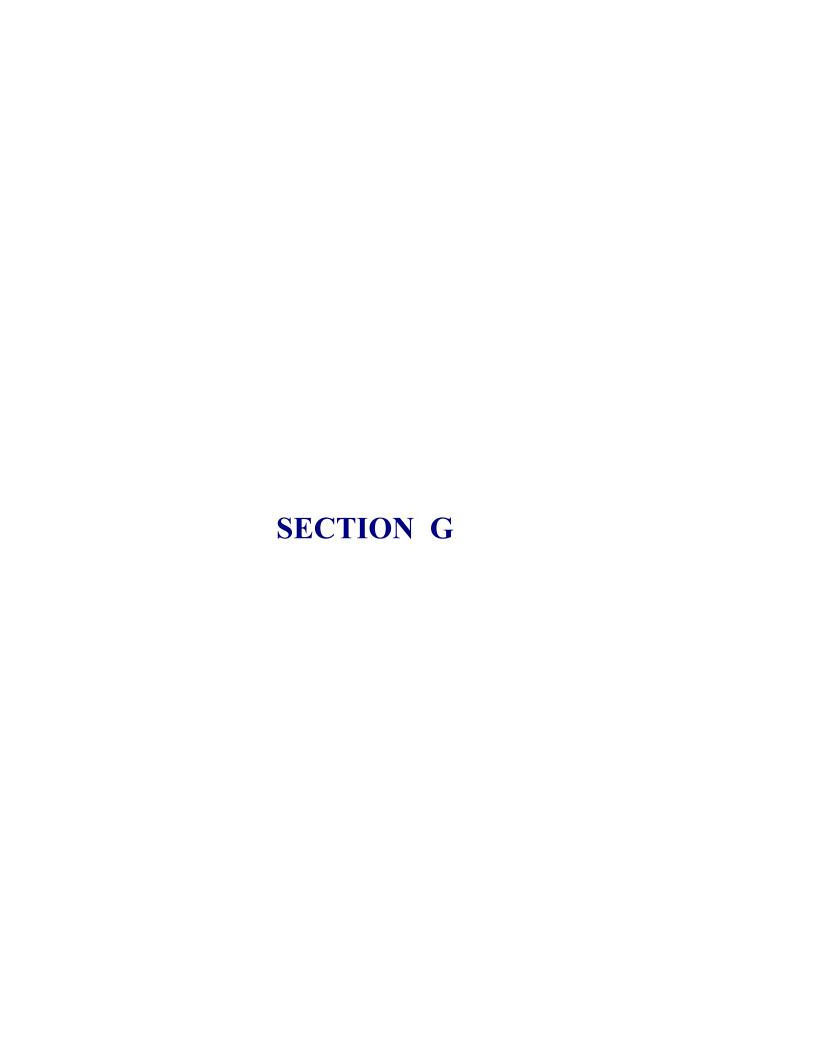
REPLACEMENT PARKING GARAGE DECEMBER 2014 MONTHLY REPORT

PERSON HOURS AND ACCUMULATIVE PERCENTAGES FOR MAJORITY FEMALE WORKERS

THIS MONTH

PROJECT-TO-DATE

Trade	Total Hrs	MajFemHrs	Maj Fem%	Total Hrs	MajFemHrs	Maj Fem%
BRICK LAYER	0.00	0.00	0.00%	88.00	0.00	0.00%
CARPENTER	447.00	0.00	0.00%	4,463.50	0.00	0.00%
CAULKER	0.00	0.00	0.00%	16.00	0.00	0.00%
CEMENT MASON	292.00	0.00	0.00%	1,066.00	0.00	0.00%
ELECTRICIAN	585.50	0.00	0.00%	2,135.00	0.00	0.00%
GLAZIER	302.00	0.00	0.00%	302.00	0.00	0.00%
INSULATOR	24.00	0.00	0.00%	76.00	0.00	0.00%
IRON WORKER	1,132.50	0.00	0.00%	4,122.50	0.00	0.00%
LABORER	638.50	0.00	0.00%	9,661.00	8.00	0.08%
MASON	146.00	0.00	0.00%	388.00	0.00	0.00%
OILER	0.00	0.00	0.00%	121.50	0.00	0.00%
OPER. ENGINEER	154.50	0.00	0.00%	5,473.00	0.00	0.00%
PLASTERER	0.00	0.00	0.00%	8.00	0.00	0.00%
PLUMBER	0.00	0.00	0.00%	234.50	0.00	0.00%
ROOFER	0.00	0.00	0.00%	42.00	0.00	0.00%
SHEETMETAL	32.00	0.00	0.00%	110.00	0.00	0.00%
SPRINKLERFITTER	80.00	0.00	0.00%	80.00	0.00	0.00%
STEAMFITTER	194.00	0.00	0.00%	831.00	0.00	0.00%
SURVEYOR	0.00	0.00	0.00%	69.00	0.00	0.00%
TAPER	0.00	0.00	0.00%	73.00	0.00	0.00%
TEAMSTER	0.00	0.00	0.00%	1,059.25	0.00	0.00%
Total	4,028.00	0.00	0.00%	30,419.25	8.00	0.03%
LESS LABORERS	638.50	0.00	0.00%	9,661.00	8.00	0.08%
TOTAL SKILLED	3,389.50	0.00	0.00%	20,758.25	0.00	0.00%



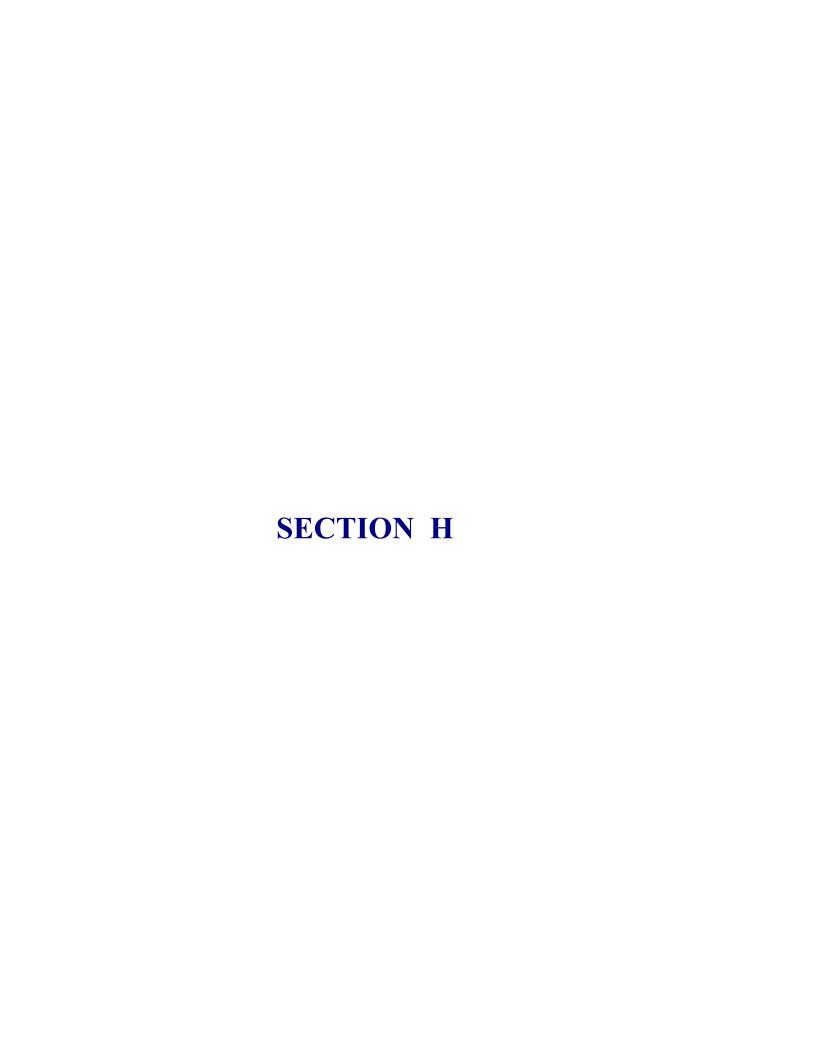
REPLACEMENT PARKING GARAGE DECEMBER 2014 MONTHLY REPORT

PERSON HOURS AND ACCUMULATIVE PERCENTAGES FOR TOTAL FEMALE WORKERS

THIS MONTH

PROJECT-TO-DATE

Trade	Total Hrs	TtlFemHrs	TtlFem%	Total Hrs	TtlFemHrs	TtlFem%
BRICK LAYER	0.00	0.00	0.00%	88.00	0.00	0.00%
CARPENTER	447.00	0.00	0.00%	4,463.50	0.00	0.00%
CAULKER	0.00	0.00	0.00%	16.00	0.00	0.00%
CEMENT MASON	292.00	0.00	0.00%	1,066.00	0.00	0.00%
ELECTRICIAN	585.50	0.00	0.00%	2,135.00	0.00	0.00%
GLAZIER	302.00	0.00	0.00%	302.00	0.00	0.00%
INSULATOR	24.00	0.00	0.00%	76.00	0.00	0.00%
IRON WORKER	1,132.50	0.00	0.00%	4,122.50	0.00	0.00%
LABORER	638.50	0.00	0.00%	9,661.00	8.00	0.08%
MASON	146.00	0.00	0.00%	388.00	0.00	0.00%
OILER	0.00	0.00	0.00%	121.50	0.00	0.00%
OPER. ENGINEER	154.50	0.00	0.00%	5,473.00	0.00	0.00%
PLASTERER	0.00	0.00	0.00%	8.00	0.00	0.00%
PLUMBER	0.00	0.00	0.00%	234.50	0.00	0.00%
ROOFER	0.00	0.00	0.00%	42.00	0.00	0.00%
SHEETMETAL	32.00	0.00	0.00%	110.00	0.00	0.00%
SPRINKLERFITTER	80.00	0.00	0.00%	80.00	0.00	0.00%
STEAMFITTER	194.00	0.00	0.00%	831.00	0.00	0.00%
SURVEYOR	0.00	0.00	0.00%	69.00	0.00	0.00%
TAPER	0.00	0.00	0.00%	73.00	0.00	0.00%
TEAMSTER	0.00	0.00	0.00%	1,059.25	0.00	0.00%
Total	4,028.00	0.00	0.00%	30,419.25	8.00	0.03%
LESS LABORERS	638.50	0.00	0.00%	9,661.00	8.00	0.08%
TOTAL SKILLED	3,389.50	0.00	0.00%	20,758.25	0.00	0.00%



REPLACEMENT PARKING GARAGE DECEMBER 2014

BR	RICK LAYER			19120 19121 191	22 19123 19125 19	9130 19132 19133 19140 19141	
State		Zip	Classification	Last name	First name	Address	AR
Pennsylvania	BOOTHWYN	19061	Majority Male	ZANCHUCK	TERRENCE	1589 GARNER MINE ROAD	
	PHILADELPHIA	19114	Majority Male	BALZEREIT	MARTIN	3680 SUSSEX LANE	
		19114	Majority Male	GREEN	JOHN	4211 LACKLAND PLACE	
CA	ARPENTER			19120 19121 191	22 19123 19125 19	9130 19132 19133 19140 19141	
State		Zip	Classification	Last name	First name	Address	AR
Delaware	CLAYMONT	19703	Majority Male	JAMES	MARVIN	17 WINDING LANE	
	DOVER	19901	Minority Male	SUDLER, SR.	ANTHONY	635 CRAWFORD AVENUE	
	HOCKESSIN	19707	Majority Male	TROISE	KEVIN	104 HIGHLAND DRIVE	
	NEW CASTLE	19720	Majority Male	THOMPSON	DAVID	5 FANTAIL COURT	
		19720	Majority Male	VANNICOLA	MICHAEL	1 RIDGE DRIVE	
	NEWARK	19702	Majority Male	DAVIS	MICHAEL	13 LAXFORD DRIVE	
		19713	Majority Male	SPAGNA	RICHARD	620 POSTFIELD ROAD	
State		Zip	Classification	Last name	First name	Address	AR
New Jersey	CINNAMINSON	08077	Majority Male	GORDON	BRIAN	1311 HIGHLAND AVENUE	
	EGG HARBOR TOW	08234	Majority Male	AUBLE	WILLIAM	103 SHADY OAK DRIVE	
	MANCHESTER	08759	Majority Male	GIANARIS	DANIEL	18 D YORKSHIRE COURT	
	MARLTON	08053	Majority Male	TROUT	BRYAN	311 N. LOCUST AVENUE	
	MEDFORD	08055	Majority Male	COPELAND	CHRISTOPHER	58 ANTLER COURT	
		08055	Majority Male	COPELAND	NICHOLAS	58 ANTLER COURT	
	MOUNT LAUREL	08054	Majority Male	FEDERICO	RICHARD	1 STRATFORD LANE	
	PENNSVILLE	08070	Majority Male	STANTON	MICHAEL	66 LIGHTHOUSE ROAD	
	SEWELL	08080	Majority Male	BEDNARCHIK	MICHAEL	604 BUCKINGHAM DRIVE	
	WESTMONT	08108	Majority Male	MURAVSKY	JOSEPH	107 ARDMORE AVENUE	
	WILLIAMSTOWN	08094	Majority Male	PIZZELLI	DANIEL	851 WASHINGTON AVENUE	
State		Zip	Classification	Last name	First name	Address	AR
Pennsylvania	ALDAN	19018	Majority Male	TRAUGER	ROBB	62 BEECH AVENUE	
	BENSALEM	19020	Majority Male	HANE, JR.	WILLIAM	6411 CRESCENT AVENUE	
		19020	Majority Male	POLL	KEVIN	3631 CEDARCREST ROAD	
	BRISTOL	19007	Majority Male	PIZZULO	LOUIS	712 CARSON STREET	
	BROOMALL	19008	Majority Male	LOCKWOOD	DAVID	24 B ALMEDA ROAD	
	COOPERSBURG	18036	Majority Male	LUDWIG	CHARLES	7806 BLUE CHURCH ROAD	
	DREXEL HILL	19026	Majority Male	MCCULLOUGH	LEO	249 BLANCHARD ROAD	

REPLACEMENT PARKING GARAGE DECEMBER 2014

Pennsylvania	EXTON	19341	Majority Male	BURGHEN, II	RAYMOND	15 MARLYN LANE	
	GLENOLDEN	19036	Majority Male	HARRIS	CRAIG	1071 ACADEMY AVENUE	
	HAVERTOWN	19083	Majority Male	CIAMAICHELO	RICHARD	521 KAIHMERE ROAD	
	LANSDOWNE	19050	Majority Male	SHALON	MICHAEL	231 HIRST AVENUE	
	MEDIA	19063	Majority Male	MATTOX	TIMOTHY	825 RIDLEY CREEK DRIVE	
	PERKASIE	18944	Majority Male	DONOVAN	BRIAN	1042 OLD BETHLEHEM PIKE, AP	
	PHILADELPHIA	19111	Minority Male	BEALE	DYSHEA	1117 PASSMORE STREET	
		19114	Majority Male	CURTIS	EDWARD	3313 BLEIGH AVENUE	
		19120	Minority Male	RIVERA	JULIO	4927 ELLA STREET	X
		19130	Majority Male	LEES	STEPHEN	881 N. 28TH STREET	X
		19135	Majority Male	KENNY	NICHOLAS	6950 JACKSON STREET	
		19136	Majority Male	GILLESPIE	JOSEPH	4012 MARPLE STREET	
		19136	Majority Male	MCGOVERN	JEFFREY	7906 MARSDEN STREET	
		19137	Minority Male	NEELS	RYAN	2771 PRATT STREET	
		19145	Majority Male	GIORDANO, III	ANTHONY	1509 CURTIN STREET	
		19148	Majority Male	MCGINNIS	NEIL	315 DURFOR STREET	
		19152	Majority Male	GREGORY	JAMES	2017 GRIFFITH STREET	
	PHOENIXVILLE	19460	Majority Male	CALLEN	KEITH	1360 ELLWANGER DRIVE	
	SOUTHAMPTON	18966	Majority Male	HELVERSON	MATTHEW	25 WITHERINGTON DRIVE	
	WARRINGTON	18976	Majority Male	CANTIENI	JEAN-MARC	858 ELBOW LANE	
	WRIGHTSTOWN	18940	Majority Male	MCPOYLE	ROBERT	105 ORIOLE ROAD	
	CAULKER			19120 19121 191	22 19123 19125 19	9130 19132 19133 19140 19141	
State		Zip	Classification	Last name	First name	Address	AR
State New Jersey	PASSAIC	Zip 07055	Classification Minority Male	Last name MORENO	First name RUPERTO	Address 34 MONROE STREET, APT. #2	AR
	PASSAIC RIDGEWOOD						AR
New Jersey		07055	Minority Male	MORENO RAMIREZ	RUPERTO GUSTAVO	34 MONROE STREET, APT. #2	AR
New Jersey	RIDGEWOOD	07055 07450	Minority Male	MORENO RAMIREZ 19120 19121 1913	RUPERTO GUSTAVO	34 MONROE STREET, APT. #2 323 GRAYDON TERRACE	AR AR
New Jersey	RIDGEWOOD	07055	Minority Male Minority Male	MORENO RAMIREZ 19120 19121 1913	RUPERTO GUSTAVO 22 19123 19125 19	34 MONROE STREET, APT. #2 323 GRAYDON TERRACE 0130 19132 19133 19140 19141	
New Jersey CEN State	RIDGEWOOD MENT MASON	07055 07450 Zip	Minority Male Minority Male Classification	MORENO RAMIREZ 19120 19121 1913 Last name	RUPERTO GUSTAVO 22 19123 19125 19 First name	34 MONROE STREET, APT. #2 323 GRAYDON TERRACE 9130 19132 19133 19140 19141 Address	
New Jersey CEN State	RIDGEWOOD MENT MASON BLACKWOOD	07055 07450 Zip 08012	Minority Male Minority Male Classification Majority Male	MORENO RAMIREZ 19120 19121 1912 Last name DONLEN, JR.	RUPERTO GUSTAVO 22 19123 19125 19 First name KEVIN	34 MONROE STREET, APT. #2 323 GRAYDON TERRACE 9130 19132 19133 19140 19141 Address 84 ARGYLE AVENUE	
New Jersey CEN State	RIDGEWOOD MENT MASON BLACKWOOD CHERRY HILL	07055 07450 07450 Zip 08012 08003	Minority Male Minority Male Classification Majority Male Majority Male	MORENO RAMIREZ 19120 19121 1913 Last name DONLEN, JR. ANDRUZZI	RUPERTO GUSTAVO 22 19123 19125 19 First name KEVIN FRANKLIN	34 MONROE STREET, APT. #2 323 GRAYDON TERRACE 0130 19132 19133 19140 19141 Address 84 ARGYLE AVENUE 1209 SEQUOIA ROAD	
New Jersey CEN State	RIDGEWOOD MENT MASON BLACKWOOD CHERRY HILL CLEMENTON	07055 07450 Zip 08012 08003 08021	Minority Male Minority Male Classification Majority Male Majority Male Majority Male	MORENO RAMIREZ 19120 19121 1913 Last name DONLEN, JR. ANDRUZZI GALLAGHER	RUPERTO GUSTAVO 22 19123 19125 19 First name KEVIN FRANKLIN SHAWN	34 MONROE STREET, APT. #2 323 GRAYDON TERRACE 9130 19132 19133 19140 19141 Address 84 ARGYLE AVENUE 1209 SEQUOIA ROAD 3 RAINBOW PLACE	
New Jersey CEN State	BLACKWOOD CHERRY HILL CLEMENTON HILL TOP	07055 07450 07450 2 <i>ip</i> 08012 08003 08021 08012	Minority Male Minority Male Classification Majority Male Majority Male Majority Male Majority Male	MORENO RAMIREZ 19120 19121 1913 Last name DONLEN, JR. ANDRUZZI GALLAGHER CAPRON	RUPERTO GUSTAVO 22 19123 19125 19 First name KEVIN FRANKLIN SHAWN CHRISTOPHER	34 MONROE STREET, APT. #2 323 GRAYDON TERRACE 3130 19132 19133 19140 19141 Address 84 ARGYLE AVENUE 1209 SEQUOIA ROAD 3 RAINBOW PLACE 1300 PRINCESS STREET	

REPLACEMENT PARKING GARAGE DECEMBER 2014

New Jersey	SEWELL	08080	Majority Male	COYNE	FRANCIS	10 LIVINGSTONE ROAD	
	WATERFORD WOR	08089	Majority Male	GENOVESE, JR.	PAUL	1260 MIDDLE AVENUE	
	WEST DEPTFORD	08051	Majority Male	KLINE	NEAL	612 FOXTON COURT	
State		Zip	Classification	Last name	First name	Address	AR
Pennsylvania	BECHTELSVILLE	19505	Majority Male	PAINTER, JR.	ROBERT	938 ROUTE 100	
	BETHLEHEM	18015	Majority Male	ACHEY	DOUGLAS	1542 BROADWAY STREET	
	CHESTER	19013	Minority Male	WALKER	ZANAS	2605 FOXWOOD STREET	
	PHILADELPHIA	19120	Minority Male	VARGAS	DANNY	115 ROSELYN STREET	X
		19124	Minority Male	ANDRUZZI	JOSEPH	5421 DISCHER STREET	
		19131	Minority Male	MCCRAY	ALLEN	5147 W. GIRARD AVENUE	
		19138	Minority Male	ANDERSON	CALVIN	7446 N. 21ST STREET	
		19143	Minority Male	ROGERS, JR.	WILSON	5813 WINDSOR AVENUE	
		19150	Minority Male	MIKE	JOHN	7903 GILBERT STREET	
		19152	Majority Male	DAY	JEFFREY	2306 VISTA STREET	
EL	ECTRICIAN			19120 19121 1912	22 19123 19125 1	9130 19132 19133 19140 19141	
State		Zip	Classification	Last name	First name	Address	AR
Pennsylvania	FEASTERVILLE	19053	Minority Male	DICESARE	RICHARD	1123 HOOVER AVENUE	
	HATBORO	19040	Majority Male	OLIVIERI	LOUIS	607 DELFT LANE	
	HOLLAND	18966	Majority Male	RAPPO	RICHARD	40 BROOK DRIVE	
	HUNTINGDON VAL	19006	Majority Male	PALAGE	MARK	1389 GLEN ECHO DRIVE	
	LANGHORNE	19047	Majority Male	MOLLE	GREGORY	70 ELISA LYNN WAY	
		19047	Majority Male	THOMAS	ROBERT	120 S. GREEN STREET	
	LEVITTOWN	19056	Majority Male	GORELICK, JR.	PATRICK	17 HORN ROAD	
	MERION STATION	19066	Majority Male	LEE	MICHAEL	712 S. BOWMAN AVENUE	
	OTTSVILLE	18942	Majority Male	BOYNTON	WILLIAM	85 FROGTOWN ROAD	
	PHILADELPHIA	19111	Majority Male	MCALLISTER, J	JOHN	6235 RISING SUN AVENUE	
		19131	Minority Male	WILKINS, III	ROBERT	5332 POPLAR STREET	
		19148	Minority Male	PENROSE, JR.	KENNETH	316 FITZGERALD STREET	
		19154	Majority Male	UBELE	DANIEL	12019 WALDEMIRE DRIVE	
		19154	Majority Male	UBELE	DANIEL	3824 VIOLET DRIVE	
	GLAZIER			19120 19121 1912	22 19123 19125 1	9130 19132 19133 19140 19141	
State		Zip	Classification	Last name	First name	Address	AR
			Mainwit , Mala	BRINKMAN	WILLIAM	26 INVERNESS CIRCLE	
New Jersey	MARLTON	08053	Majority Male	DIVINITAN	VVILLIAIVI	20 INVERNILOS CINCLE	

REPLACEMENT PARKING GARAGE DECEMBER 2014

State		Zip	Classification	Last name	First name	Address	AR
Pennsylvania	GLEN MILLS	19342	Majority Male	GOSNELL	ALLEN	19 PAUL LANE	
	HARLEYSVILLE	19438	Majority Male	ELMER	JEFFREY	2023 EASTER AVENUE	
	LEVITTOWN	19055	Majority Male	BEIGHLEY	RYAN	35 DEEPGREEN LANE	
	PHILADELPHIA	19134	Minority Male	PAGAN	GILBERTO	3402 N. LEE STREET, APT. 1	
		19154	Majority Male	USLIN	RICHARD	3014 SECANE PLACE, 2ND FLOO	
		19154	Majority Male	WEYLER	ERIC	12012 MILLBROOK ROAD	
IN	ISULATOR			19120 19121 191	22 19123 19125 1	9130 19132 19133 19140 19141	
State		Zip	Classification	Last name	First name	Address	\overline{AR}
Pennsylvania	PHILADELPHIA	19114	Majority Male	KUHN	STEPHEN	9384 ANAPOLIS ROAD	
	N WORKER		,			9130 19132 19133 19140 19141	
IIXO	IN WORKER						
State		Zip	Classification	Last name	First name	Address	AR
Illinois	ROCHELLE	61068	Minority Male	RODRIGUEZ, III	EDWARD	609 DENNIS STREET	
State		Zip	Classification	Last name	First name	Address	AR
Maryland	WARWICK	21912	Majority Male	HEATH	BRADLEY	100 CHRISTOPHER ROAD	
State		Zip	Classification	Last name	First name	Address	AR
New Jersey	BROOKLAWN	08030	Majority Male	GRAY	MICHAEL	218 BROWNING LANE	
	DELRAN	08075	Majority Male	STRAIN	DONALD	3 W. CHESTER AVENUE	
	FRANKLINVILLE	08322	Majority Male	FLOOD	MICHAEL	182 LAKEVIEW AVENUE	
	RUNNEMEDE	08078	Majority Male	MARKER	WILLIAM	254 UNION AVENUE	
	SEWELL	08080	Majority Male	RIZZO	ADAM	131 E. MONMOUTH AVENUE	
	SICKLERVILLE	08081	Minority Male	JONES	ELIHUE	14 FOX HOLLOW LANE	
	WENONAH	08090	Majority Male	FEHRE	JAMES	424 ERYN ROAD	
	WILLIAMSTOWN	08094	Majority Male	JOYCE	FRANK	612 MILLS LANE	
	WOODBURY	08096	Majority Male	ROSATI	NICOLA	673 ISZARD DRIVE	
State		Zip	Classification	Last name	First name	Address	AR
Pennsylvania	ASTON	19041	Majority Male	MISSAR	DANIEL	3512 S. RIVIERA LANE	
	BECHTELSVILLE	19505	Majority Male	TAPHORN, JR.	RICHARD	228 HILL CHURCH ROAD	
	BENSALEM	19020	Majority Male	SIEMION	WILLIAM	1033 EMERSON LANE	
	COOPERSBURG	18036	Majority Male	SOCKER	THOMAS	2119 PLEASANTVIEW ROAD	
	DENVER	17517	Majority Male	HART	MICHAEL	260 N. KING STREET	
	DOWNINGTOWN	19335	Majority Male	KLOSINSKI	MICHAEL	917 WELSH AYRES WAY	
	FEASTERVILLE	19053	Majority Male	NEILSON	JOHN	31 MAPLEVIEW DRIVE	
	LANSDALE	19446	Majority Male	CAHILL	DANIEL	947 ALLENTOWN ROAD	

REPLACEMENT PARKING GARAGE DECEMBER 2014

ZIPCODE BREAKOUT REPORT

Pennsylvania	LEVITTOWN	19056	Minority Male	MCGARRITY	DANIEL	23 THISLE ROAD	
	NORRISTOWN	19401	Majority Male	HELLINGS, JR.	WILLIAM	211 OAK TREE ROAD	
	PHILADELPHIA	19114	Minority Male	SANTIAGO	RAYMOND	10226 N. CANTERBURY ROAD	
		19121	Majority Male	ANTHONY	JEFFREY	3142 W. DIAMOND STREET	Х
		19121	Minority Male	STEPHENS	MICHAEL	2941 WESTMONT STREET	Х
		19128	Majority Male	ALT	RYAN	258 LAURISTON STREET	
		19135	Majority Male	GINION	DANIEL	6652 MONTAGUE STREET	
		19141	Minority Male	BURRELL	COURTNEY	1518 W. LOUDEN STREET	Х
		19148	Majority Male	LONGO	MICHAEL	2520 S. ALDER STREET	
		19152	Majority Male	KANE	MATTHEW	2230 EMERSON STREET	
		19153	Minority Male	CROMWELL	NAKIAN	7838 MERCURY PLACE	
L	ABORER			19120 19121 191	22 19123 19125 1	9130 19132 19133 19140 19141	
State		Zip	Classification	Last name	First name	Address	AR
New Jersey	CHERRY HILL	08002	Majority Male	LOUCKS	KYLE	2201 BISHOP VIEW	
	DEPTFORD	08096	Majority Male	CINKOWSKI	JOHN	114 WYCOMBE COURT	
	ELMER	08318	Majority Male	PATRICK	GARY	P.O. BOX 395	
	MANTUA	08086	Majority Male	DEMARCO	PAUL	32 LINCOLN AVENUE	
	MOUNT LAUREL	08054	Majority Male	CONN	JAMES	103 BEECHWOOD DRIVE	
	PASSAIC	07055	Minority Male	SORIANO	GILBERTO	310 MONTGOMERY STREET	
		07055	Minority Male	VERAS	PABLO	194 PRESIDENT STREET	
	RUNNEMEDE	08078	Majority Male	FITZPATRICK	RAYMOND	324 OAKLAND AVENUE	
	VINELAND	08360	Majority Male	PILLOUE	MICHAEL	905 CYPRESS COURT	
State		Zip	Classification	Last name	First name	Address	AR
Pennsylvania	BETHLEHEM	18018	Majority Male	YANDRISEVITZ	MARK	1315 SPRING STREET	
	CHESTER	19013	Minority Male	AGUILAR	ANDY	101 E. 23RD STREET	
	COLLEGEVILLE	19426	Majority Male	GRIFFIN	GREGORY	127 W. 7TH AVENUE	
	CONSHOHOCKEN	19428	Majority Male	BOTTO, IV	JOSEPH	369 SPRING MILL AVENUE	
	DREXEL HILL	19026	Majority Male	MARANO	JOSEPH	728 BLYTHE AVENUE	
	FAIRLESS HILLS	19050	Majority Male	WARD	JEREMY	252 WYANDOTTE ROAD	
	LAFAYETTE HILL	19444	Majority Male	HABER	KYLE	4125 PRESIDENTIAL DRIVE	
	PHILADELPHIA	19104	Minority Male	TYLER	SHONDELLE	3113 BRANDYWINE STREET	
		19114	Minority Male	BRAXTON	JEFFERY	5114 ARENDELL AVENUE	

19116

19119

19120

Majority Male

Minority Male

Majority Male

CARR

LUCAS

ROZIER

ROBERT

MELVIN

JUAN

800 RENNARD STREET

257 E. SLOCUM STREET 249 LINDLEY AVENUE

Χ

REPLACEMENT PARKING GARAGE DECEMBER 2014

ZIPCODE BREAKOUT REPORT

Pennsylvania PHILADELPHIA

19120	Minority Male	ROSS	DOMINIC	214 W. ALBANUS STREET	X
19120	Minority Male	SEGARS	SAMUEL	155 E. GODFREY AVENUE	Х
19120	Minority Male	TURNER	PARBRON	5743 N. FAIRHILL STREET	X
19121	Majority Male	RIVERS	THOMAS	1608 FONTAIN STREET	X
19122	Minority Male	JONES	JEFFREY	1548 N. JEFFERSON LANE	Х
19124	Majority Male	BRAXTON	DESHAWN	3229 N. 25TH STREET	
19124	Minority Male	ELDRIDGE	HARUN	4116 GLENDALE STREET	
19124	Minority Male	LAGARES	LUIS	4611 TORRESDALE AVENUE	
19124	Minority Male	THOMAS	DONALD	1109 HARRISON STREET	
19125	Majority Male	CONNOLLY	MATTHEW	2064 E. CUMBERLAND AVENUE	Х
19129	Majority Male	BRAXTON	MAURY	3242 N. 27TH STREET	
19131	Majority Male	SMALL	LESTER	1444 N. 57TH STREET	
19131	Minority Male	BUREMS, JR.	DONALD	4926 W. THOMPSON STREET	
19133	Minority Male	CLANTON	MAURICE	2710 N. WARNOCK STREET	Х
19133	Minority Male	COLON	ELLIOT	2855 N. FRONT STREET	Х
19133	Minority Male	HERNANDEZ	CARLOS	2865 N. ORKNEY STREET	Х
19133	Minority Male	REASON	LAWRENCE	2721 N. WARNOCK STREET	Х
19134	Majority Female	WYNNE	DANIELLE	2439 E. SOMERSET STREET	
19134	Majority Male	PEREZ	PABLO	2076 E. ALLEGHENY AVENUE	
19136	Majority Male	ADAMO	VITO	4560 SHELMIRE AVENUE	
19136	Majority Male	EVANS	ROSS	3725 POPPY DRIVE	
19136	Majority Male	GERBOLLI	AHMET	3435 MERIDIAN STREET	
19140	Minority Male	DEJESUS	ANGEL	3408 N. 3RD STREET	Х
19140	Minority Male	WILLIS	ALFRED	3434 N. 16TH STREET	Х
19143	Minority Male	LASSITER	ANWAR	5441 OSAGE AVENUE	
19143	Minority Male	MATTHEWS	TITUS	5022 FLORENCE AVENUE	
19143	Minority Male	ROBINSON	LAMONTE	5430 WARRINGTON AVENUE	
19144	Majority Male	CLEMENT	LOUIS	6317 GARDENIA STREET	
19144	Majority Male	SESSOMS	CARL	327 W. MANHEIM STREET	
19144	Majority Male	SESSOMS	CARL	58 E. ASHMEAD STREET	
19145	Minority Male	SPEAKS	DANNY	2240 TASKER STREET	
19148	Majority Male	CITRONE	JOHN	475 MINERVA STREET	
19148	Minority Male	LEMUS	JOSUE	2000 S. 7TH STREET	
19148	Minority Male	LOPEZ	HUMBERTO	2000 S. 7TH STREET, 3RD FLOO	
19148	Minority Male	LOPEZ	LUIS	2000 S. 7TH STREET, 3RD FLOO	
19148	Minority Male	LOPEZ-GONZAL	FELICITO	2000 S. 7TH STREET	

REPLACEMENT PARKING GARAGE DECEMBER 2014

Pennsylvania	PHILADELPHIA	19149	Majority Male	JOHNSON	COREY	7106 SOUDER STREET	
		19152	Minority Male	LAMPLUGH	MICHAEL	1832 BENSON STREET	
		19154	Minority Male	RIVERA	PETER	4217 WHITING ROAD	
	POTTSTOWN	19465	Majority Male	MALOVRH	RYAN	565 W. CEDARVILLE ROAD	
	PROSPECT PARK	19076	Majority Male	CELLINESI	JOSEPH	1 RIVERSIDE AVENUE	
	QUAKERTOWN	18951	Majority Male	GRANDINETTI	ALBERT	1864 SYCAMORE DRIVE	
	TREVOSE	19053	Majority Male	CLARE, JR.	JOSEPH	3844 MOUSEWOOD AVENUE	
	MASON			19120 19121 191	22 19123 19125 1	9130 19132 19133 19140 19141	
State		Zip	Classification	Last name	First name	Address	AR
New Jersey	PASSAIC	07055	Minority Male	BRAVO	MARGARITO	150 HARRISON STREET, APT. #1	
		07055	Minority Male	VAZQUEZ	FELIX	360 SHERMAN AVENUE, APT. #1	
State		Zip	Classification	Last name	First name	Address	AR
Pennsylvania	HATFIELD	19440	Majority Male	PRYKOWSKI	ROBERT	2109 BERGEY ROAD	
	OILER			19120 19121 191	22 19123 19125 1	9130 19132 19133 19140 19141	
							AR
State		7in	Classification	Last name	First name	Addross	
State Pennsylvania	PHII ADEI PHIA	Zip	Classification		First name	Address 6013 TACKAWANNA STREET	AK
Pennsylvania	PHILADELPHIA	Zip 19135	Classification Minority Male	LOZADA	ENRIQUE	Address 6013 TACKAWANNA STREET 9130 19132 19133 19140 19141	AK
Pennsylvania	PHILADELPHIA R. ENGINEER			LOZADA	ENRIQUE	6013 TACKAWANNA STREET	AK
Pennsylvania				LOZADA 19120 19121 191	ENRIQUE	6013 TACKAWANNA STREET	
Pennsylvania OPE		19135	Minority Male	LOZADA 19120 19121 191	ENRIQUE 22 19123 19125 1	6013 TACKAWANNA STREET 9130 19132 19133 19140 19141	
Pennsylvania OPE	R. ENGINEER	19135 Zip	Minority Male Classification	LOZADA 19120 19121 191 <i>Last name</i> DAVIS	ENRIQUE 22 19123 19125 1 First name	6013 TACKAWANNA STREET 9130 19132 19133 19140 19141 Address	AR
Pennsylvania OPEl State Delaware	R. ENGINEER	19135 Zip 19701	Minority Male Classification Minority Male	LOZADA 19120 19121 191 <i>Last name</i> DAVIS	ENRIQUE 22 19123 19125 1 First name ALPHONSO	6013 TACKAWANNA STREET 9130 19132 19133 19140 19141 Address 205 LAKE OZARKS DRIVE	AR
Pennsylvania OPE State Delaware State	R. ENGINEER BEAR	79135 Zip 19701 Zip	Minority Male Classification Minority Male Classification	LOZADA 19120 19121 191 Last name DAVIS Last name	ENRIQUE 22 19123 19125 1 First name ALPHONSO First name	6013 TACKAWANNA STREET 9130 19132 19133 19140 19141 Address 205 LAKE OZARKS DRIVE Address	AR
Pennsylvania OPE State Delaware State	R. ENGINEER BEAR	19135 Zip 19701 Zip 08003	Minority Male Classification Minority Male Classification Minority Male	LOZADA 19120 19121 191 Last name DAVIS Last name ROBERSON	ENRIQUE 22 19123 19125 1 First name ALPHONSO First name DERRICK	6013 TACKAWANNA STREET 9130 19132 19133 19140 19141 Address 205 LAKE OZARKS DRIVE Address 224 CHANTICLEER DRIVE	AR
Pennsylvania OPE State Delaware State	BEAR CHERRY HILL	19135 Zip 19701 Zip 08003 08034	Minority Male Classification Minority Male Classification Minority Male Majority Male	LOZADA 19120 19121 191 Last name DAVIS Last name ROBERSON GILMORE, III	ENRIQUE 22 19123 19125 1 First name ALPHONSO First name DERRICK FRANK	6013 TACKAWANNA STREET 9130 19132 19133 19140 19141 Address 205 LAKE OZARKS DRIVE Address 224 CHANTICLEER DRIVE P. O. BOX 4240	AR
Pennsylvania OPE State Delaware State	BEAR CHERRY HILL FRANKLINVILLE	19135 Zip 19701 Zip 08003 08034 08322	Minority Male Classification Minority Male Classification Minority Male Majority Male Majority Male	LOZADA 19120 19121 191 Last name DAVIS Last name ROBERSON GILMORE, III KALMES, JR.	ENRIQUE 22 19123 19125 1 First name ALPHONSO First name DERRICK FRANK WILLIAM	6013 TACKAWANNA STREET 9130 19132 19133 19140 19141 Address 205 LAKE OZARKS DRIVE Address 224 CHANTICLEER DRIVE P. O. BOX 4240 153 LAKESIDE AVENUE	AR
Pennsylvania OPE State Delaware State	BEAR CHERRY HILL FRANKLINVILLE LAUREL SPRINGS	79135 Zip 19701 Zip 08003 08034 08322 08021	Minority Male Classification Minority Male Classification Minority Male Majority Male Majority Male Majority Male	LOZADA 19120 19121 191 Last name DAVIS Last name ROBERSON GILMORE, III KALMES, JR. FOX	ENRIQUE 22 19123 19125 1 First name ALPHONSO First name DERRICK FRANK WILLIAM JOHN	6013 TACKAWANNA STREET 9130 19132 19133 19140 19141 Address 205 LAKE OZARKS DRIVE Address 224 CHANTICLEER DRIVE P. O. BOX 4240 153 LAKESIDE AVENUE 920 CHESTNUT AVENUE	AR
Pennsylvania OPE State Delaware State New Jersey	BEAR CHERRY HILL FRANKLINVILLE LAUREL SPRINGS	79135 Zip 19701 Zip 08003 08034 08322 08021 08057	Minority Male Classification Minority Male Classification Minority Male Majority Male Majority Male Majority Male Minority Male	LOZADA 19120 19121 191 Last name DAVIS Last name ROBERSON GILMORE, III KALMES, JR. FOX ALEXANDER	ENRIQUE 22 19123 19125 1 First name ALPHONSO First name DERRICK FRANK WILLIAM JOHN BRADLEY	6013 TACKAWANNA STREET 9130 19132 19133 19140 19141 Address 205 LAKE OZARKS DRIVE Address 224 CHANTICLEER DRIVE P. O. BOX 4240 153 LAKESIDE AVENUE 920 CHESTNUT AVENUE 29 S. SHIRLEY AVENUE	AR
Pennsylvania OPEl State Delaware State New Jersey	BEAR CHERRY HILL FRANKLINVILLE LAUREL SPRINGS MOORESTOWN	Zip 19701 Zip 08003 08034 08322 08021 08057 Zip	Minority Male Classification Minority Male Classification Minority Male Majority Male Majority Male Majority Male Minority Male Classification	LOZADA 19120 19121 191 Last name DAVIS Last name ROBERSON GILMORE, III KALMES, JR. FOX ALEXANDER Last name	ENRIQUE 22 19123 19125 1 First name ALPHONSO First name DERRICK FRANK WILLIAM JOHN BRADLEY First name	6013 TACKAWANNA STREET 9130 19132 19133 19140 19141 Address 205 LAKE OZARKS DRIVE Address 224 CHANTICLEER DRIVE P. O. BOX 4240 153 LAKESIDE AVENUE 920 CHESTNUT AVENUE 29 S. SHIRLEY AVENUE Address	AR
Pennsylvania OPE State Delaware State New Jersey State	BEAR CHERRY HILL FRANKLINVILLE LAUREL SPRINGS MOORESTOWN ARDSLEY	Zip 19701 Zip 08003 08034 08322 08021 08057 Zip 19038	Minority Male Classification Minority Male Classification Minority Male Majority Male Majority Male Majority Male Minority Male Classification Majority Male	LOZADA 19120 19121 191 Last name DAVIS Last name ROBERSON GILMORE, III KALMES, JR. FOX ALEXANDER Last name FITZPATRICK	ENRIQUE 22 19123 19125 1 First name ALPHONSO First name DERRICK FRANK WILLIAM JOHN BRADLEY First name SEAN	6013 TACKAWANNA STREET 9130 19132 19133 19140 19141 Address 205 LAKE OZARKS DRIVE Address 224 CHANTICLEER DRIVE P. O. BOX 4240 153 LAKESIDE AVENUE 920 CHESTNUT AVENUE 29 S. SHIRLEY AVENUE Address 3115 JENKINTOWN ROAD	AR AR
Pennsylvania OPE State Delaware State New Jersey State	BEAR CHERRY HILL FRANKLINVILLE LAUREL SPRINGS MOORESTOWN ARDSLEY BENSALEM	19135 Zip 19701 Zip 08003 08034 08322 08021 08057 Zip 19038 19020	Minority Male Classification Minority Male Classification Minority Male Majority Male Majority Male Majority Male Minority Male Classification Majority Male Minority Male Minority Male	LOZADA 19120 19121 191 Last name DAVIS Last name ROBERSON GILMORE, III KALMES, JR. FOX ALEXANDER Last name FITZPATRICK HAWTHORNE	ENRIQUE 22 19123 19125 1 First name ALPHONSO First name DERRICK FRANK WILLIAM JOHN BRADLEY First name SEAN WALTER	6013 TACKAWANNA STREET 9130 19132 19133 19140 19141 Address 205 LAKE OZARKS DRIVE Address 224 CHANTICLEER DRIVE P. O. BOX 4240 153 LAKESIDE AVENUE 920 CHESTNUT AVENUE 29 S. SHIRLEY AVENUE Address 3115 JENKINTOWN ROAD P.O. BOX 1207	AR AR
Pennsylvania OPE State Delaware State New Jersey State	BEAR CHERRY HILL FRANKLINVILLE LAUREL SPRINGS MOORESTOWN ARDSLEY BENSALEM BOYERTOWN	79135 Zip 19701 Zip 08003 08034 08322 08021 08057 Zip 19038 19020 19512	Minority Male Classification Minority Male Classification Minority Male Majority Male Majority Male Minority Male Minority Male Minority Male Minority Male Minority Male Minority Male	LOZADA 19120 19121 191 Last name DAVIS Last name ROBERSON GILMORE, III KALMES, JR. FOX ALEXANDER Last name FITZPATRICK HAWTHORNE CUNNINGHAM	ENRIQUE 22 19123 19125 1 First name ALPHONSO First name DERRICK FRANK WILLIAM JOHN BRADLEY First name SEAN WALTER BRIAN	6013 TACKAWANNA STREET 9130 19132 19133 19140 19141 Address 205 LAKE OZARKS DRIVE Address 224 CHANTICLEER DRIVE P. O. BOX 4240 153 LAKESIDE AVENUE 920 CHESTNUT AVENUE 29 S. SHIRLEY AVENUE Address 3115 JENKINTOWN ROAD P.O. BOX 1207 229 SHANER STREET	AR AR
Pennsylvania OPE State Delaware State New Jersey State	BEAR CHERRY HILL FRANKLINVILLE LAUREL SPRINGS MOORESTOWN ARDSLEY BENSALEM BOYERTOWN COATESVILLE	79135 Zip 19701 Zip 08003 08034 08322 08021 08057 Zip 19038 19020 19512 19320	Minority Male Classification Minority Male Classification Minority Male Majority Male Majority Male Majority Male Minority Male	LOZADA 19120 19121 191 Last name DAVIS Last name ROBERSON GILMORE, III KALMES, JR. FOX ALEXANDER Last name FITZPATRICK HAWTHORNE CUNNINGHAM SHIHADEH	ENRIQUE 22 19123 19125 1 First name ALPHONSO First name DERRICK FRANK WILLIAM JOHN BRADLEY First name SEAN WALTER BRIAN NIJMEH	6013 TACKAWANNA STREET 9130 19132 19133 19140 19141 Address 205 LAKE OZARKS DRIVE Address 224 CHANTICLEER DRIVE P. O. BOX 4240 153 LAKESIDE AVENUE 920 CHESTNUT AVENUE 29 S. SHIRLEY AVENUE Address 3115 JENKINTOWN ROAD P.O. BOX 1207 229 SHANER STREET 1125 VALLEY STATION ROAD	AR AR AR

REPLACEMENT PARKING GARAGE DECEMBER 2014

Pennsylvania	LANGHORNE	19047	Majority Male	HERON	TODD	1060 OLD LINCOLN HIGHWAY	
		19047	Majority Male	PORTER	WILLIAM	1801 OLD LINCOLN PARKWAY	
	LANSDALE	19446	Majority Male	LOZZI	ANTHONY	825 W. SECOND STREET	
	LEVITTOWN	19054	Majority Male	LUCISANO	FRANK	279 LAKESIDE DRIVE	
		19056	Majority Male	EVERNHAM	ROBERT	23 SCARLET OAK ROAD	
		19056	Majority Male	STANTON	THOMAS	35 PRUNEWOOD ROAD	
		19057	Majority Male	MCCREADY, SR	. JOSEPH	233 QUINCY DRIVE	
	NORRISTOWN	19403	Majority Male	KATZ	BRYAN	1001 STONYBROOK DRIVE	
	PARKESBURG	19365	Majority Male	MILLER	WADE	709 5TH AVENUE	
	PENNDEL	19047	Majority Male	TESCHNER	TIM	910 BELLVUE AVENUE	
	PHILADELPHIA	19111	Minority Male	BURGOS	DANIEL	7928 LORETTO AVENUE	
		19122	Minority Male	PADRO	ANGEL	223 W. OXFORD STREET	X
		19128	Majority Male	RAMBO	LOUIS	913 INVERNESS LANE	
		19133	Majority Male	SANCHEZ, III	GERMAN	2929 W. HANCOCK STREET	Х
		19141	Minority Male	SAMONTE	SHERWIN	5717 N. 13TH STREET	X
		19148	Majority Male	KEYSER	JOHN	241 MIFFLIN STREET	
		19148	Majority Male	PIERCE	ROBERT	417 MIFFLIN STREET	
		19150	Minority Male	JOHNSON	DAVID	8635 PROVIDENT ROAD	
		19154	Majority Male	ROSS	MARK	12727 KENNEY ROAD	
	SELLERSVILLE	18960	Majority Male	EDELMAN	NICHOLAS	211 LAWN AVENUE	
	SPRINGFIELD	19064	Majority Male	EDEN	BRIAN	813 W. ROLLING ROAD	
	UPPER CHICHEST	19061	Minority Male	GARCIA	DAMIAN	2015 MANOR AVENUE	
	WEST CHESTER	19382	Majority Male	BOSTWICK	FRANCIS	1026 LITTLE SHILOH ROAD	
	WYOMISSING	19610	Majority Male	BROWN	CHRISTOPHER	40 LYNNE AVENUE	
	PLASTERER			19120 19121 1912	22 19123 19125 19	9130 19132 19133 19140 19141	
Ctata		7ix	Classification	I gat to	Einet waren	Adduses	4 D
State New Jersey	WESTVILLE	$\frac{Zip}{000000}$	Classification		First name	Address	AR
New Jersey	WESTVILLE	08093	Majority Male	PENCOOK 19120 19121 1912	KENNETH 22 19123 19125 19	157 ANDELORO WAY 9130 19132 19133 19140 19141	
	PLUMBER				00 .00 .		
State		Zip	Classification	Last name	First name	Address	AR
Pennsylvania	a DARBY	19023	Minority Male	MCINTOSH	ENELL	1217 EDGEHILL ROAD	
	FEASTERVILLE	19053	Majority Male	POWELL	TERRENCE	139 HAZEL AVENUE	
	HUNTINGDON VAL	19006	Majority Male	LARMOUR	ANDREW	326 BETSY LANE	
	PHILADELPHIA	19136	Majority Male	MURPHY	JOSEPH	3917 AMHERST PLACE	

REPLACEMENT PARKING GARAGE DECEMBER 2014

	ROOFER			19120 19121 1912	22 19123 19125 1	19130 19132 19133 19140 19141	
State		Zip	Classification	Last name	First name	Address	A
Pennsylvania	JENKINTOWN	19046	Majority Male	BENDER	MICHAEL	443 CHURCH ROAD	
	PHILADELPHIA	19142	Minority Male	BAYLOR	KAREEM	7307 W. PASSYUNK AVENUE	
SH	IEETMETAL			19120 19121 1912	22 19123 19125 1	19130 19132 19133 19140 19141	
State		Zip	Classification	Last name	First name	Address	Aŀ
New Jersey	TURNERSVILLE	08012	Majority Male	KRUMENACKER	MICHAEL	33 SHERWOOD DRIVE	
State		Zip	Classification	Last name	First name	Address	AP
Pennsylvania	LEESPORT	19533	Majority Male	BLANSKI	NATHAN	271 IDA RED DRIVE	
	MOHNTON	19540	Majority Male	WEAVER	SETH	1133 ALLEGHENYVILLE ROAD	
	READING	19609	Majority Male	LORAH	BRIAN	512 DORCHESTER AVENUE	
	TEMPLE	19560	Majority Male	GRAEFF	MATTHEW	2 EDGEWOOD AVENUE	
SPRII	NKLERFITTER			19120 19121 1912	22 19123 19125 ⁻	19130 19132 19133 19140 19141	
State		Zip	Classification	Last name	First name	Address	Aŀ
New Jersey	HADDON HEIGHTS	08035	Majority Male	O'BRIEN	JOHN	1730 W. HIGH STREET	
State		Zip	Classification	Last name	First name	Address	AI
Pennsylvania	SPRINGFIELD	19064	Majority Male	MCCLOSKY	JOSEPH	636 DUTTON CIRCLE	
STI	EAMFITTER			19120 19121 1912	22 19123 19125 1	19130 19132 19133 19140 19141	
State		Zip	Classification	Last name	First name	Address	Al
New Jersey	ERIAL	08081	Majority Male	HABERLE	DAVE	46 STURBRIDGE DRIVE	
	HADDON HEIGHTS	08035	Majority Male	KINKY	JAMES	1032 SYCAMORE STREET	
	SEWELL	08080	Majority Male	COLE	THOMAS	46 RICKLAND DRIVE	
	WEST DEPTFORD	08096	Majority Male	HAMILTON, JR.	SAMUEL	535 LYNN AVENUE	
State		Zip	Classification	Last name	First name	Address	AB
Pennsylvania	AMBLER	19002	Majority Male	GALLAGHER	MATT	558 ARGYLE AVENUE	
	PHILADELPHIA	19124	Minority Male	MARTINEZ	NELSON	4714 ROOSEVELT BOULEVARD	
		19136	Majority Male	KING	MARTIN	3051 TREMONT STREET	
	PROSPECT PARK	19076	Majority Male	ANDRUSCAVAG	EDWARD	107 PENNSYLVANIA AVENUE	
		40005	Majority Male	NALLY	JAMES	401 N. SPRING MILL ROAD	
	VILLANOVA	19085	Majority Male				
S	VILLANOVA URVEYOR	19085	Majority Male	19120 19121 1912	22 19123 19125 1	19130 19132 19133 19140 19141	
State		Zip	Classification		22 19123 19125 <i>c</i> First name	19130 19132 19133 19140 19141 Address	Al

REPLACEMENT PARKING GARAGE DECEMBER 2014

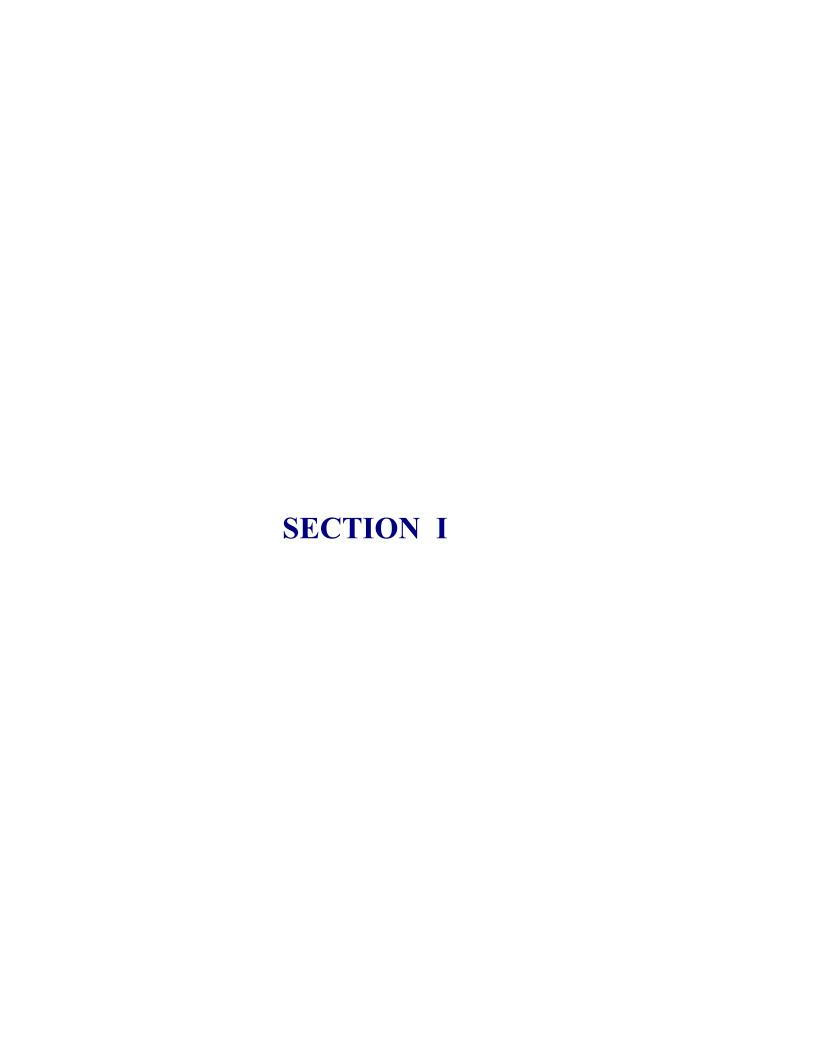
	TAPER			19120 19121 19	122 19123 19125 1	19130 19132 19133 19140 19141	
State		Zip	Classification	Last name	First name	Address	AR
Pennsylvania	PHILADELPHIA	19114	Majority Male	DAVIS	WILLIAM	9231 VANDIKE STREET	
Т	EAMSTER			19120 19121 19	122 19123 19125 1	19130 19132 19133 19140 19141	
State		Zip	Classification	Last name	First name	Address	AR
Pennsylvania	EAST NORRITON	19401	Majority Male	ROST, JR.	WILLIAM	3104 SYCAMORE LANE	
	GILBERTSVILLE	19525	Majority Male	DOLAN, JR.	JOSEPH	631 BUCHERT ROAD	
	GLENSIDE	19038	Minority Male	KEARNS	NATHAN	307 LOGAN AVENUE	
	HATBORO	19040	Majority Male	OTTO	DENNIS	204 E. COUNTY LINE ROAD	
	NORRISTOWN	19401	Minority Male	ARMSTEAD	HOWARD	1008 ARCH STREET	
	ORELAND	19075	Minority Male	LIGHTCAP	JOHN	108 LYSTER ROAD	
	PHILADELPHIA	19131	Minority Male	FRANCIS	DERRICK	1737 PAXON STREET	
		19151	Minority Male	MOON	JAMES	7400 HAVERFORD AVENUE	
	TELFORD	18969	Majority Male	WALSH	PAUL	96 W. SHULTZ ROAD	

REPLACEMENT PARKING GARAGE DECEMBER 2014 CRAFTWORKERS

PROJECT SUMMARY

	<u>Totals</u>	Percentages			
Craftworkers					
Minority Male	76	29.23%		Count	Hours
Majority Female	1	0.38%	Local Area Residents	22	3,790.00
Minority Female	0	0.00%	City Residents	97	11,839.75
Total Min + Fem	77		State Residents	192	22,560.25
Majority Male			Out-of-State Residents	68	7,859.00
Total Craftsman	260				
Total Skilled + Laborers	200	260			
Total Skilled + Laborers		260			
Laborers					
Minority Male	30	47.62%			
Majority Female	1	1.59%			
Minority Female	0	0.00%			
Total Min + Fem	31	49.21%			
Majority Male	<u>32</u>	50.79%			
Total Laborers	63	100.00%			
Skilled					
Minority Male	46	23.35%			
Majority Female	0	0.00%			
Minority Female	0	0.00%			
Total Min + Fem	4	3 23.35%			
Majority Male	<u>15</u>	<u>1</u> 76.65%			
Total Skilled	19	7 100.00%			

Please note all percentages on this page refer to the standard head count of craftworkers.



MONTHLY PAYROLL STATUS REPORT / DATE: NOVEMBER 2014

FIRM	MONTH Week									
	NOV	NOV	NOV	NOV	NOV					
	1	2	3	4	5					
ARMOUR & SONS ELECTRIC, INC.	X	X	X	X	О					
BLANSKI ENERGY MANAGEMENT, INC. (SUB TO RIVER MECHANICAL, INC.)		NO A	ACT.		О					
BRIGHTLINE CONSTRUCTION, INC. (SUB TO ELLIOT-LEWIS)		NO ACT.		0	O					
CHESCO CORING & CUTTING, INC. (SUB TO GEPPERT BROS., INC.)		WC	ORK COMPLETI	ED						
CITY MAINTENANCE SERVICES	O	O	О	0	О					
COPELAND SURVEYING, INC.		NO ACT.	•	NO ACT./FINAL	О					
DELTA BJDS, INC. (SUB TO RIVER MECHANICAL, INC.)		NO A	ACT.		О					
DEVON CONSTRUCTION, INC.	NO.	ACT.	X	X	X					
ELLIOTT-LEWIS		NO ACT.		X	О					
GEPPERT BROS., INC.		WC	ORK COMPLETE	ED						
LABELLA & SONS, INC.(SUB TO BILLYBOY CONTRACTING,										
LLC)		WC	ORK COMPLETE	ED						
MAJEK FIRE PROTECTION, INC.		NO A	ACT.		О					
MAYFIELD SITE CONTRACTORS, INC.	NO ACT.	X	N	O ACT.	О					
MD STEEL (SUB TO FOUNDATION STRUCTURES, INC.)		WC	ORK COMPLETE	ED						
MOLLY CONSTRUCTION CO., INC.	NO.	ACT.	X	X	О					
MP DEMOLITION, INC.	0	0	0	0	О					
ONOFRIO'S PRECAST SERVICES, INC. (SUB TO SHOCKEY										
PRECAST)	X	X	X	X	O					
PBA CONSTRUCTION, INC. (SUB TO CRESCENT IRON WORKS)	X	X	X	NO ACT.	X					
PHILADELPHIA CARPENTRY SYSTEMS, LP	X	NO.	ACT.	X	О					
PRECAST SERVICES, INC.	X	X	X	X	О					
ROBERT GANTER CONTRACTORS, INC.	NO ACT.	RNI	N	O ACT.	О					
RIVER MECHANICAL, INC.	X	X	X	X	O					
SAFESPAN PA, LLC	О	0	0	0	O					
SAFESPAN PA, LLC (SUB TO GEPPERT BROS., INC.)		WC	ORK COMPLETE	ED						
SCHNELL CONTRACTING SERVICES, LLC	NO.	ACT.	X	NO ACT.	X					
					-					

Please note that firms listed indicate payrolls submitted for the month only.

PAYROLL = X
NO PAYROLL = O
NO ACTIVITY = NO ACT.
RECEIVED NOT INPUTTED = RNI
DELINQUENT = D
FINAL PAYROLL = FINAL

MONTHLY PAYROLL STATUS REPORT / DATE: DECEMBER 2014

FIRM	MONTH Week										
	DEC	DEC	DEC	DEC	DEC						
	1	2	3	4	5						
ARMOUR & SONS ELECTRIC, INC.	X	X	X	X	X						
BLANSKI ENERGY MANAGEMENT, INC. (SUB TO RIVER		1									
MECHANICAL, INC.)	NO.	ACT.	X	0	О						
BRIGHTLINE CONSTRUCTION, INC. (SUB TO ELLIOT-LEWIS)	O	О	О	О	О						
CHESCO CORING & CUTTING, INC. (SUB TO GEPPERT BROS.,					•						
INC.)			ORK COMPLETED								
CITY MAINTENANCE SERVICES	O	0	0	О	О						
COPELAND SURVEYING, INC.			ORK COMPLETED		_						
DELTA BJDS, INC. (SUB TO RIVER MECHANICAL, INC.)	X	0	0	0	0						
DEVON CONSTRUCTION, INC.	X	X	NO ACT.	0	0						
ELLIOTT-LEWIS	0	0	0	0	О						
GEPPERT BROS., INC.			ORK COMPLETED								
GLAZING CONCEPTS, LLC	0	X	X	X	0						
LABELLA & SONS, INC.(SUB TO BILLYBOY CONTRACTING, LLC)		WC	ORK COMPLETED)							
MAJEK FIRE PROTECTION, INC.	X	NO ACT.	NO ACT.	O	О						
MAYFIELD SITE CONTRACTORS, INC.	NO ACT.	О	0	О	О						
MD STEEL (SUB TO FOUNDATION STRUCTURES, INC.)		WC	ORK COMPLETED)	•						
MOLLY CONSTRUCTION CO., INC.	X	X	X	X	О						
MP DEMOLITION, INC.	0	0	0	0	О						
ONOFRIO'S PRECAST SERVICES, INC. (SUB TO SHOCKEY											
PRECAST)	X	X	X	X	О						
PBA CONSTRUCTION, INC. (SUB TO CRESCENT IRON WORKS)	X	X	X	0	0						
PHILADELPHIA CARPENTRY SYSTEMS, LP	0	0	0	0	0						
PRECAST SERVICES, INC.	X	0	0	X	0						
ROBERT GANTER CONTRACTORS, INC.		NO A	ACT.	l .	0						
RIVER MECHANICAL, INC.	X	X	0	0	0						
SAFESPAN PA, LLC	0	0	0	0	0						
SAFESPAN PA, LLC (SUB TO GEPPERT BROS., INC.)		WC	ORK COMPLETED)	•						
SCHNELL CONTRACTING SERVICES, LLC	O	О	0	0	О						
		<u> </u>									

Please note that firms listed indicate payrolls submitted for the month only.

PAYROLL = X
NO PAYROLL = O
NO ACTIVITY = NO ACT.
RECEIVED NOT INPUTTED = RNI
DELINQUENT = D
FINAL PAYROLL = FINAL

PROJECT

						MBE/WE	BE CONSTRUCTION	ON CONTR	ACT AWARD	SUMMARY	1													
		%	MBE/WBE				CC	MMITTED	AMOUNTS							DO	CUMENTI	ED AWARDS	3				MBE/W	/BE
PRIME CONTRACTOR/	AWARD	COMPLET	E SUBS	SUB-TRADE	MBE		WBE		DsD	BE		LBE		MBE		WBE		Ds	DBE		LBE		ACTUAL PA	YMENT
TRADE			(NAME)		\$	%	\$	%	\$	%	\$		%	\$	%	\$	%	\$		%	\$	%	\$	%
(WBE)																								
Molly Construction	\$1,822,504	32%	Same	Concrete			\$1,822,504	100%								\$1,822,504	100%						\$578,41	9
Concrete																								
				SUB-TOTAL	\$0	0%	\$1,822,504	100%		\$0 09	%	\$0	0%	\$0	0%	\$1,822,504	100%		\$0	0%	\$1	0%	\$578,41	9 32
(WBE)																								
Molly Construction	\$166,392	31%	Same	Masonry			\$166,392	100%								\$166,392	100%						\$51,28	6
Masonry				0110 70741		201	2400.000	4000/		\$0 0	v		201	••	201	2400.000	1000/			201			A=1 00	
(84 - 114 - 1				SUB-TOTAL	\$0	0%	\$166,392	100%		\$0 09	%	\$0	0%	\$0	0%	\$166,392	100%		\$0	0%	\$1	0%	\$51,28	6 31
(Majority) Glazing Concepts	\$376,526	32%	Decision Distribution	Aluminum, Glass & Hardware	\$94,132	25%		0%									0%							١.,
Windows, Storefronts and Glazing	\$376,526	3276	Manna Supply, Inc.	Supplies	\$50,000			0%						\$50,000	13%		0%							'
Windows, Storenonts and Glazing			marina Supply, inc.	SUB-TOTAL	\$144,132		\$0							\$50,000	13%	\$0						-		0 (
(WBE)		1		OOD-TOTAL	\$144,102	30 /0	ψυ	0 70						\$50,000	1070	ΨŪ	0 /0					$\overline{}$		
Bittenbinder	\$426,649	41%	Same	Drywall and Carpentry			\$426,649	100%								\$426,649	100%						\$173,94	4
Drywall and Carpentry	V.20,0.0	4170	James	21, main and Surponer,			V-120,0-10	10070								V-120,0-10	10070						¥ ,	
				SUB-TOTAL	\$0	0%	\$426,649	100%		\$0 00	%		0%	\$0	0%	\$426,649	100%			0%		0%	\$173,94	4 41
(Majority)			Decision Distribution																					
Armour & Sons	\$1,231,761	33%	Manna Supply, Inc.	Supply	\$247,321	20%								\$247,321	20%									
Electrical			Manna Supply, Inc.	Supply	\$55,117	4%		0%						\$54,308	4%								\$54,30	8 4
				SUB-TOTAL	\$302,438	25%	\$0	0%		\$0		\$0		\$301,629	24%	\$0	0%		\$0		\$1	j	\$54,30	8 4
(Majority)																								
Shockey Precast	\$5,911,934	99%	TRC Worldwide Engineering,	In Design Services	\$249,000	4%		0%						\$249,085	4%		0%						\$249,08	5 4
Precast Concrete	NO \$5,691,934							0%									0%							C
				SUB-TOTAL	\$249,000	4%	\$0	0%	\$0	0%				\$249,085	4%	\$0	0%						\$249,08	5 4
(Majority)																								
River Mechanical	\$548,525	75%	Delta/BJDS	Insulator			\$31,500	6%								\$8,100	1%						\$8,10	
HVAC			Environmental Construction S		\$60,515									\$60,515									\$15,12	9
			Environmental Construction S		\$20,930									\$20,930	4%									
		1		SUB-TOTAL	\$81,445	15%	\$31,500	6%		\$0 09	%	\$0	0%	\$81,445	15%	\$8,100	1%		\$0	0%	\$1	0%	\$23,22	9 4
(Majority)																								
Otis Elevator Co.	\$210,000	85%	None					0%						\$0			0%							
Elevator	NOD													2.0										
				SUB-TOTAL	\$0	0%	\$0	0%	\$0	0%				\$0	0%	\$0	0%						\$	0 0

URBAN AFFAIRS COALITION TEMPLE UNIVERSITY

REPLACEMENT PARKING GARAGE

PROJECT

BE/WBE CONSTRUCTION CONTRACT AWARD SUMMARY

						MBE/WBE	CONSTRUCTION	ON CONTRA	CT AWARD	SUMMARY												
		%	MBE/WBE					MMITTED A								CUMENTI	ED AWARDS				MBE/WI	BE
PRIME CONTRACTOR/	AWARD	COMPLETE	SUBS	SUB-TRADE	MBE		WBE		DsDI	3E	LE	BE	MBE		WBE		DsDBE		LBE		ACTUAL PAY	YMENT
TRADE			(NAME)		\$	%	\$	%	\$	%	\$	%	\$	%	\$	%	\$	%	\$	%	\$	%
(WBE)																						A .
9 Robert Ganter Contractors, Inc.	\$126,331	22%	Same	Waterproofing		0%	\$126,331	100%							\$126,331	100%					\$27,506	â
Roofing and Waterproofing				TBD	\$35,814																i	A
				SUB-TOTAL	\$35,814	28%	\$126,331	100%	\$0	0%			\$0	0%	\$126,331	100%					\$27,506	6 22
(WBE)																					i	A
0 Majek Fire Protection	\$419,686	67%	Same	Fire Protection			\$338,714	81%							\$338,714	81%					\$282,661	i
Fire Protection				MFP Fire Protection	\$80,972	19%							\$80,942	19%							į	4
				SUB-TOTAL	\$80,972	19%	\$338,714	81%	\$0	0%			\$80,942	19%	\$338,714	81%					\$282,661	1 679
(Majority)																						
1 Mayfield Site Contractors	\$837,460	67%	EC Fence & Iron Works, Inc	Site protections			\$30,000	4%							\$30,000	4%						
Sitework			Rodriguez Construction Servi	c Pre-cast, quarry products	\$90,000	11%							\$90,000	11%							i	4
				SUB-TOTAL	\$90,000	11%	\$30,000	4%		\$0 0%		\$0 0	% \$90,000	11%	\$30,000	4%	\$0	0%	9	60 \$0	\$0	0 09
2 (Majority)			TBD		\$102,830	25%																
Elliot Lewis	\$411,320	35%	Delta BJDS				\$3,800	1%						0.00%	\$3,800	1%					i	0%
Plumbing			Labov Plumbing and Heating	Fixtures			\$20,095	5%							\$11,087	3%					i	0%
				SUB-TOTAL	\$102,830	25%	\$23,895	6%	\$0	0%			\$0	0.00%	\$14,887	4%					\$0	0.00%
(Majority)																						
3 Cresent Iron Works	\$554,272	40%	PBA Construction	Install			\$140,000	25%							\$140,000	25%					\$36,016	à
Metals			Harold Carmichael Associates	Supplies	\$103,683	19%							\$103,683	19%							\$1,701	1
			Architectural Metal Works	Ornamental Metals			\$14,995														i i	4
				SUB-TOTAL	\$103,683	19%	\$154,995	28%		\$0 0%		\$0	\$103,683	19%	\$140,000	25%	\$0		;	60	\$37,717	7 79
4 (Majority)																						
Geppert Bros.	\$1,352,649	100%	Billyboy Contracting LLC.	Furnish & Install stone	\$77,250	6%							\$77,250	6%							\$85,818	3
Demolition			Billyboy Contracting LLC.	Haul Concrete	\$75,000	6%							\$75,000	6%							i	4
			E & K Construction Services	Scaffolding			\$6,900	1%							\$8,278	1%					\$8,262	2
				SUB-TOTAL	\$152,250	11%	\$6,900	1%	\$0	0%			\$152,250	11%	\$8,278	1%					\$94,080	0 6.96%
5 (Majority)																						
Schnell	\$503,727	15%	None			0%								0%								
Concrete Repairs								0%								0%						
				SUB-TOTAL	\$0	0%	\$0	0%	\$0	0%			\$0	0%	\$0	0%					\$0	0 0%
(WBE)																						
Buttonwood	\$55,244	0%	Same	Painting			\$55,244	100%							\$55,244	100%						0'
6 Painting																						4
				SUB-TOTAL	\$0	0%	\$55,244	100%		\$0			\$0	0%	\$55,244	100%	\$0				\$0	0 09

PROJECT

							MBE/WBI	E CONSTRUC	TION CONTR	RACT AWARD S	UMMARY												
		%	MBE/	/WBE					OMMITTED					DOCUMENTED AWARDS									WBE
PRIME CONTRACTOR/	AWARD	COMPLE	TE SUE	BS	SUB-TRADE	MBE		WBE	:	DsDBI	•	LBE		MBE		WBE		DsDBE		LBE		ACTUAL PA	AYMENT
TRADE			(NAN	ME)		\$	%	\$	%	\$	%	\$	%	\$	%	\$	%	\$	%	\$	%	\$	%
(Majority)																							4
Copeland Surveying	\$91,499	94%	None						0%														4
Layout							0%																
					SUB-TOTAL	\$0	0%	\$	0 0%	\$)			\$0	0%	\$(09	6 \$0)				\$0 0°
(Majority)																							
Federal Rent A Fence	\$25,000	82%	None				0%																4
Temporary Fence																							
					SUB-TOTAL	\$0	0%	\$	0 0%							\$(09	6				\$	\$0 09
(Majority)																							4
9 Greenscape	\$42,912	0%	None				0%																
Landscaping									0%														
					SUB-TOTAL	\$0	0%	\$	0 0%					\$0	0%	\$(09	6				\$	\$0 0%
(Majority)																							
Commercial Flooring Systems	\$22,225	0%	None				0%								0%								0%
Resilient Flooring and Base																							
					SUB-TOTAL	\$0	0%	\$	0 0%					\$0	0%	\$(09	6				1	\$0 0%
(Majority)																							
1 Fantini	\$56,306	0%	None						0%								09	6					4
Ceramic Tile Flooring									0%														
					SUB-TOTAL	\$0	0%	\$	0 0%	\$	0%	\$	0 0%	\$0	0%	\$(09	6 \$0	0%	\$	0 0%	6 \$	\$0 0%
(Majority)																							
2 Safespan Scaffolding	\$74,650	86%	None				0%		0%														
Temporary Ambulance Drop-Off Shelter															0%								0%
					SUB-TOTAL	\$0	0%	\$	0 0%					\$0	0%	\$(09	6					\$0 0%
(Majority)																							
Kosh	\$300,412	0%	None				0%								0%								0%
Sealants, Caulking and Expansion Joints																							
					SUB-TOTAL	\$0	0%	\$	0 0%					\$0	0%	\$(09	6					\$0 0%
(Majority)																							
Metal Structures	\$156,600	3%	TBD			\$62,640	40%																
Ornamental Metals	1																						
					SUB-TOTAL	\$62,640	40%	\$	0 0%	\$	0%	\$	0 0%	\$0	0%	\$(09	6 \$0	0%	\$	0 09	6	\$0 0%

URBAN AFFAIRS COALITION TEMPLE UNIVERSITY

REPLACEMENT PARKING GARAGE

PROJECT

						MBE/WBE		PROJECT ON CONTRA	ACT AWARD SU	MMARY												
		%	MBE/WBE					MMITTED A							MBE/WBE							
PRIME CONTRACTOR/	AWARD	COMPLETE	SUBS	SUB-TRADE	MBE		WBE		DsDBE		LBE		MBE		WBE		DsDBE		LBE		ACTUAL PAY	MENT
TRADE	<u> </u>		(NAME)		\$	%	\$	%	\$	%	\$	%	\$	%	\$	%	\$	%	\$	%	\$	%
(Majority)]					
Foundation Structures	\$117,125	100%	SJA	Concrete		0%	\$7,354	6%							\$7,354	6%					\$7,354	
Caissons				000 7074	•	201	A- A	001	••	201				201	4-4-	201		201	•	201		
(Majority)				SUB-TOTAL	\$0	0%	\$7,354	0%	\$0	0%			\$0	0%	\$7,354	6%	\$0	0%	\$0	0%	\$7,354	69
26 Philadelphia D & M	\$2,400	100%	None			0%		0 76														
Spray Fireproofing	V 2,100	10070	110110			0,0		0%														
spray a map a saming				SUB-TOTAL	\$0	0%	\$0	0%	\$0	0%			\$0	0%	\$0	0%					\$0	09
(Majority)																						
27 Siemens*	\$64,125	20%	None			0%								0%								09
Electrical																						
				SUB-TOTAL	\$0	0%	\$0	0%	\$0	0%		0%	\$0	0%	\$0	0%		0%		0%	\$0	09
(Majority)																						
Master Locators	\$14,920	100%	None			0%		00/		0%		0%		0%		0%	1	0%		0%		09
Design and Engineering				SUB-TOTAL	\$0	0%	\$0	0% 0%	\$0	0%		0%	\$0	0%	\$0	0%		0%		0%	\$0	0 0
(MBE)				SUB-TUTAL	\$0	0 76	\$0	U 76	ψU	U %		0 %	\$0	076	\$0	U%		0%		0%	\$0	- 0
29 Unique Metal Concepts	\$344,706	0%	Same	Parking and Revenue Control Equip	\$344,706	100%							\$344,706	100%								
Parking and Revenue Control Equipment	,			- 1	***********								***************************************	,								
				SUB-TOTAL	\$344,706	100%	\$0	0%	\$0	0%			\$344,706	100%	\$0	0%					\$0	0%
(WBE)																						
Traffic and Safety Signs, Inc.	\$105,349	0%	Same			0%	\$105,349	100%							\$105,349	100%	(
Signeage																						
																						
(WBE)				SUB-TOTAL	\$0	0%	\$105,349	100%	\$0	0%			\$0	0%	\$105,349	0%					\$0	0%
Rainbow Photographic Documentation Co*	\$2,306	100%	Same	Commercial Photography			\$2,306	100%							\$2,306	100%					\$2,306	100%
Commercial Photography	\$2,300	100 /6	Same	Commercial Photography			\$2,300	0%							\$2,500	0%					\$2,300	1007
Johnnorda i notograpily								0,0								0,0						
				SUB-TOTAL	\$0	0%	\$2,306	100%	\$0	0%			\$0	0%	\$2,306	0%					\$2,306	100%
(Majority)																						
Gilmore and Associates	\$75,000	73%	None			0%		0%								0%						0%
Engineering & Testing																						
and E				SUB-TOTAL	\$0	0%	\$0	0%	\$0	0%			\$0	0%	\$0	0%					\$0	0%
(WBE) City Cleaning Company, Inc.	\$10,000	12%	0	Ola seriese		0%	640.000	100%							640.000	100%					64.470	12%
Miscellaneous Cleaning	\$10,000	12%	Same	Cleaning		U%	\$10,000	100%							\$10,000	100%	1				\$1,173	129
																	1					
				SUB-TOTAL	\$0	0%	\$10,000	100%	\$0	0%	\$0	0%	\$0	0%	\$10,000	0%	\$0	0%	\$0	0%	\$1,173	12%
(Majority)					×11*1								*10									
Lex Electric Co. Inc	\$18,156	100%	None										,				1					
Temporary Electric Entrance																	1					
a				SUB-TOTAL	\$0	0%	\$0	0%	\$0	0%			\$0	0%	\$0	0%					\$0	0%
(Majority)	60.470.000	600/	Oit. Olassias														1					
Shoemaker Construction Co	\$2,178,098	60%	City Cleaning Perryman Building Company														1					
			on yman bulluling company	SUB-TOTAL	\$0	0%	\$0	0%	\$0	0%	\$0	0%	\$0	0%	\$0	0%	\$0	0%	\$0	0%	\$0	0%
TOTAL AWARDS	\$18,656,769	100%		JUD TOTAL	\$1,749,909		\$3,308,133		\$0						\$3,262,108							
NO OPPORTUNITY DEDUCT	\$5,901,934			<u> </u>	. , .,		, ,		**-1		***		. , ,	5/5	, . ,		1				. ,,	
AWARDS AFTER DEDUCTS	\$12,754,835	68%							Prepare	ed by M. (Gumbs 12/23/14											
COMMITTED AMOUNTS	\$5,058,042	40%]																			
DOCUMENTED AMOUNTS	\$4,715,847	37%	7																			

REPORT FOR Dec-14 Page 1 of 4 By A. Michelle Gumbs COMMENTS Original Amount \$1,741,390 Change Order \$81,114 Original Amount \$211,459 Change Order (\$45,067) Glazing Original Contract \$ 406,950 Change Order (\$30,424) Original Amount\$ 292,470 Change Orders \$134,179 Manna PO Received, Dist Distr Out of bus. Armour Original Contract \$ 1,282,249 Change Orders (\$50,488) Original Amount \$5,893,606 Change orders \$41,113 Original Contract \$473,225 Change Order \$75,300 PO Received PO Received

Dec-14 Page 2 of 4 COMMENTS Original Amount \$116,325 Change Order \$10,006 Original Amount \$403,500 Change Orders \$16,186 Original Amount \$718,750 Change Orders \$118,710 EC Fence PO Received Rodriguez PO Received Original Amount \$383,566 Change Orders \$27,754 PO Received Original Amount \$518,380 Change Orders \$135,892 WBENC certified Geppert Original Contract \$1,295,600 Change Orders \$58,599 Original Amount \$499,777 Change Orders \$3,950

> Original Contract \$ 55,700 Change Order (\$456)

REPORT FOR Dec-14 Page 3 of 4 COMMENTS Original Contract amount \$64,970 Change Order amount \$26,529 Original Contract Amount \$54,373 Change Order \$1,933 Safespan Original Contract \$ 48,600 Change Orders \$26,050 Kosh Original Contract \$295,800 Change Order \$1,738 Original Contract Amount \$166,400 Change Order (\$9,800)

RE	EPORT FOR
	Р
_	С
_	
Ori Ch	riginal Contract
-	
-	
_	
_	
Ori	riginal Contract
Ch	hange Order \$8
-	
_	
-	
L	
_	

REPORT FOR	Dec-14 Page 4 of 4
C	OMMENTS
Original Contrac Change Order \$1	t Amount \$104,200 12,925
Original Contrac Change Order \$8	
I	
1	